

Contents

1	Int	roduction	2
2	Usi	ing Cloud Storage	2
3	Aft	er Purchasing this Product	4
4	Usi	ing the program	4
	4.1	Option 1, Moving Photos into subfolders based on the year and month they were taken	4
	4.2	Option 2, Moving Videos into subfolders based on the year and month they were taken	
	4.3	Option 3 Gathering Images from other Folders and moving them to the System Pictures folder	
	4.4	Option 4 Gathering Videos from other Folders and moving them to the System Videos folder.	
	4.5	The Results of running options 3 and 4 of the Image Video Management Program	
	4.6	Finishing Image sorting by running the program using Option 1 on the Pictures folder	
5	Со	nclusion	20
6	Ар	pendix	21
	6.1	Image and Video File Extensions	21
	6.2	Determining file acquisition date	21
	6.3	Dealing with files that share the same name	21
	6.4	Reversing the default moving of files from the Image\Video Folder into year\month subfolders	21
	6.5	Changing your System Pictures and Videos Folders from the Windows Default	



Image Video Management Program

1 Introduction

One of the challenges with modern computing is keeping track of photos and videos captured on mobile phones making sure that they automatically end up on your computer in folders that keep track of when the photos were taken. This problem can be compounded further if you want to combine photos from multiple mobile phones as families often do.

The program you have just purchased, is one part of a complete solution to this challenge but before we dive into using it, I want to suggest another program that is available on the internet that gives you more control of where your photos end up once they have been moved or copied from your mobile phone.

2 Using Cloud Storage

Most computer users these days use one of the common cloud-based solutions for storing their documents and photos. Cloud providers like Google and Microsoft provide mobile versions of their software which allow you to configure them so that photos are automatically copied into your personal cloud storage space. In my experience however, it is difficult to change the default options these programs provide which can make it quite challenging especially if you want to specify specific target folders in your cloud storage where you want your photos to end up.

With this in mind, an ideal program that gives you this flexibility is called <u>Foldersync</u>. Two versions of this program are available: a free version with ads, and a paid version. Once this program is installed on your phone you can use it to sync your photos exactly to where you want them in your cloud storage which means you will know exactly where they are on your desktop computer.

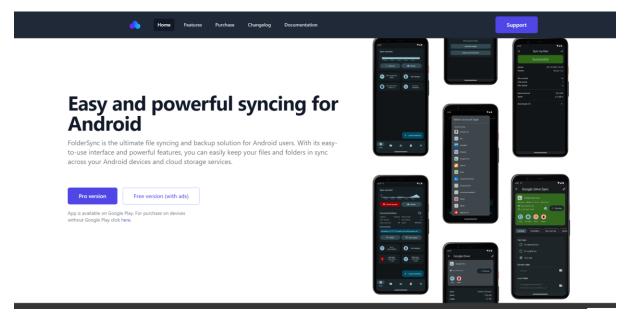


Figure 1: Folder Sync is a really powerful program to help you transfer your videos and photos to appropriate folders in your Cloud storage so that when you open your desktop computer, you know exactly which folders on your desktop the photos and videos on your phone have been saved to.

Our family use Microsoft OneDrive and I have set up FolderSync to move photos and videos from my wife's and my mobile to the folders: "Onedrive\Rod\Camera Roll\Helen's Photos or videos to Sort" or "onedrive\Rod\Camera Roll\Rod's Photos or videos to Sort" respectively as shown in Figure 2.



Image Image Helen's Photos or Videos to Sort Home Share View Picture Tools H S V JP						- 0
→ * ↑			ٽ ~		n's Photos or Videos t	to Sort
Music	^	Statement of the local division of the local			1000	
Pictures		100	R and	CAN	19 101	Contra Electron
5 Pearn Road		THE .	a far a	A A	ALC: NO	\sim
2000 Photos		- Alter many	POL 22		1000	
2001 Photos		20230106_1557	20230111_1359	20230111_1400	20230111_1400	20230128_1937
2002 Photos		30.jpg	58.jpg	12.jpg	44.jpg	26.jpg
2003 Photos			6		1.44	
2004 Photos			and the	19 6	and the second s	
2005 Photos				100	200 C	
2006 Photos		-				
2007 Photos		20230208_1322 22.jpg	20230218_1330 52.jpg	20230218_1331 00.jpg	20230219_0933 14.jpg	20230219_1016 23.jpg
2008 Photos		1 M.				ME AM
2009 Photos			1		B.	All shares
2010 Photos		100	2	100		1 2 1
2011 Photos		100			No.	Sale and
2012 Photos		20230219_1417	20230219_1418	20230219_1418	20230219_1507	20230219_1542
2013 Photos		57.jpg	07.mp4	45.jpg	03.mp4	43.jpg
2014 Photos					State of the second	1999
2015 Photos		The second secon	-		Par a con-	The IT
2016 Photos		Same and		and a		2
2017 Photos		20230219_1608	20230225_0736	20230225_0908	20230225_0949	20230225_0949
2018 Photos		38.jpg	38.jpg	01.jpg	20230225_0949 18.jpg	20230225_0949 21.jpg
2019 Photos		100	2			
2020 Photos		1 1 1 1 1 1 1 1 1 1 1 1 1 1 1 1 1 1 1				
2021 Photos		All Providence	Ballier	and the second second	Stower States	Constant's
2022 Photos				Sa and	-	
2023 Photos		20230225_1011	20230225_1019	20230225_1059	20230225_1103	20230225_1111
Camera Roll		04.jpg	10.jpg	20.jpg	40.jpg	40.jpg
Helen's Photos or Videos to Sort			and the second	A HAL		
Gamma Content in the second seco			Charles The second			5637
		-	and the second			1090
Helen's Family		20230225 1114	20230225_1115	20230225_1121	20230225_1226	20230225_1417
Helen's University Friends		54.jpg	13.jpg	04.jpg	32.jpg	09.jpg
Miscellaneous			and the second			
Nev's photos	~	and and and and	To man man a state		and the second s	AL .

Figure 2: The first step to keeping the many photos and videos you acquire on your mobile phone is to make sure you know where they are first initially moved to when they are uploaded from your mobile phone to whatever cloud storage platform solution you subscribe to. In our family, we use OneDrive and FolderSync to automatically move all our photos and videos into a folder inside our desktop pictures directory (which is located inside OneDrive) called "Camera Roll" and then my photos are stored in my named subfolder "Rod's photos or videos to sort". In the screenshot above, are a list of photos that have been uploaded from my wife's mobile phone.

Once you have your photos and videos in a single folder on your desktop computer, the next obvious thing you most likely would like to do with them is to move them into appropriate folders inside your pictures and video folders so that you keep track of them and break the number of photos and videos in any one folder down to more manageable gallery that can be easily viewed.

Note since at least the Windows 7 operating system, two special system folders have been provided: one called Pictures (for storing your photos) and the other (Videos) for storing your Videos. The default paths for these two folders are "c:\users\username\pictures" and

"c:\users\username\videos" respectively although these paths are easy to change to match the way you have personally configured your own cloud storage space (see Appendix section 6.5, page 23 for more details on how to this). So ideally, it is also beneficial if you can quickly separate all your videos and pictures into their respective system folders before then subsequently further subdividing them into other subfolders inside the Pictures or Videos system folder.

One obvious way to achieve this, (which is also able to be automated) is to move your photos and videos from their Photos and Videos system folder into a year folder and the month it was taken sub-folder inside the parent system folder. The program you have just downloaded achieves these two



processes. First it can separate out your photos and videos from a single target folder of the FolderSync program moving them into your system Pictures and Video folders. Second it can then take photos and videos that are in your pictures and videos folder respectively and move them into year and month subfolders based on the year and month the photo/video was acquired. The rest of this instruction manual will explain how to use this program to sort your photos and videos into new time-stamped folders.

3 After Purchasing this Product

After you have downloaded the zip file named ImageVideoManagement.zip extract it by right clicking on the folder and selecting "Extract all" to create a folder by the same name inside your download folder as shown in Figure 3.

🖊 🔄 📒 = Downloads		- 🗆 ×
File Home Share View		~ 🕐
← → ~ ↑ 🕹 > This PC > Downloads	✓ Č	
> 🚊 Documents	^ Name	Date modified
> 🕹 Downloads	v Today (2)	
> 👌 Music	ImageVideoManagement.zip	09/09/2023 20:48
V E Pictures	ImageVideoManagement	09/09/2023 20:48
> 5 Pearn Road	 Yesterday (3) 	
> 2000 Photos	Timesheets.accdb	08/09/2023 17:45
> 2001 Photos	TimesheetProgram.zip	08/09/2023 11:29
> 2002 Photos	TimesheetProgram	08/09/2023 11:30
> 2003 Photos	 ✓ Earlier this week (6) 	
> 2004 Photos		
> 2005 Photos	PIMClubConditionsofSale (1).pdf ImClubConditionsofSale.pdf	05/09/2023 11:24 04/09/2023 18:25
> 2006 Photos	Lecture 2 Video.mp4	04/09/2023 18:25
2007 Photos	Coin tossing.xlsm	04/09/2023 17:57
2008 Photos	20230801_bensonium_03f975cceb9d353c5348_20230904145359_archive.zip	04/09/2023 16:00
> 2009 Photos	installer.php	04/09/2023 16:00
> 2010 Photos		
> 2011 Photos		

Figure 3: ImageVideoManagement Folder (circled) inside the Downloads folder after extracting it from the Zip file.

Then open this folder and run the install file. This will place a copy of the ImageVideoManagement program inside the Public directory so it is accessible to everyone who uses the computer. It will also create a shortcut on your desktop that you can use to run the program.

4 Using the program

4.1 Option 1, Moving Photos into subfolders based on the year and month they were taken.

Either double click on the desktop item SortPhotosVideos or (assuming you keep your desktop icons hidden) navigate to c:\users\public\ImageVideoManagement folder (Figure 5) and then double click the program ImageVideoManagement.vbs file. The following screen will then appear:



Image Video File Management P	rogram	×
This program sorts photos or videos into folders and then monthly subfolders base date they were captured. Please select o options below	OK Cancel	
Put photos into Year\Month subfolders	[1]	
Put vidoes into Year\Month subfolders	[2]	
Move images from selected folder to the system image folder.	[3]	
Move videos from selected folder to the system video folder.	[4]	
0		

Figure 4: The main startup screen of the Image Video Management Program. In the first example we select option 1 to move our photos from an unsorted folder into the Pictures folder grouped into subfolders based on the year and month the photo was taken.

→ ✓ ↑ _ > This PC > Local Dist	c (C:) → Users	> Public > ImageVideoManagement	ע פֿ ג Se	arch ImageVideoManagem	ent
Documents	^	Name	Date modified	Туре	Size
🕂 Downloads		🔒 Image Video Management Program.pdf	09/09/2023 20:48	Adobe Acrobat D	462 KB
b Music		ImageVideoManagement.vbs	15/08/2023 19:40	VBScript Script File	12 KB
Pictures					
Videos					
🏪 Local Disk (C:)					
> \$WINDOWS.~BT					
> SWindows.~WS					
> SWinREAgent					
ESD .					
HashiCorp					
Intel					
> 📙 OneDriveTemp					
> 📙 Program Files					
Program Files (x86)					
> 📙 ProgramData					
V Users					
> 🔥 Default					
, Grace					
- Helen					
🗸 📙 Public					
> 🔤 CyberLink					
> 📙 DesktopPhotoEdit					
ImageVideoManagement					

Figure 5: Location of the ImageVideoManagement Script file after the program has been installed. Note this is also where a copy of this instruction manual can be found.

We shall now work through the 4 possible options you can choose from this first screen.

Option 1 will allow you to sort a folder containing images into yearly subfolders each containing the months of that year. After selecting option 1, the following screen is displayed:



Work inside Default Folder	\times
Do you want work inside the default system picture folder?	
<u>Y</u> es <u>N</u> o	

The default means that the program will search inside the Pictures folder moving photos into their appropriate Year and Month subfolders. However, in my example, we don't want to start by searching the Pictures folder, but a subfolder inside the Pictures folder. In our example we want to search the folders: "Pictures\Camera Roll\Helen's Photos or Videos to Sort" or "Pictures\Camera Roll\Rod's Photos or Videos to Sort" so in my example I am going to say no to this first question.

After doing this the following screen in Figure 6A will appear. I will navigate using the folder tree to the subfolder "Pictures\Camera Roll\Helen's Photos or Videos to Sort" (Figure 6B)

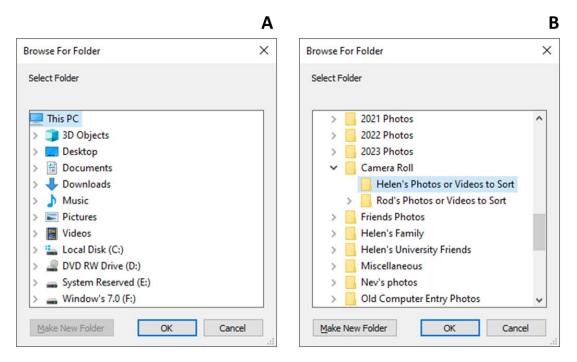


Figure 6: This screen allows the user to select the appropriate folder to search for pictures videos that will then be moved into their respective yearly and monthly subfolders. **Panel A** is what is first shown, while **Panel B** shows the folder I need to select in my teaching example to move photos that have been uploaded from a mobile phone and are waiting to be sorted into the appropriate year and month folders inside the picture folder.

After pressing OK the following message appears



Work exclusively inside the source folder you chose to wo	rk on? \times
Create the subfolders inside the folder you are currently w	orking?
If you select No, then the photos/videos will be moved into located directly inside your default pictures/videos folder.) folders
Yes	<u>N</u> o

This option allows you to create a completely new filing system of Years\Month folders in a folder located on your computer that **is not** the default system Photos or Video folder. Normally it is best to leave the pictures inside the default pictures folder and the videos inside the default videos folder. Note also if I did select Yes at this point what would happen is that all the photos located in the "Camera Roll\Helen's Photos or Videos to Sort" would be further divided into Year and Month subfolders (based on their acquisition date) but this folder structure would be inside that folder which is obviously not what I want. Therefore, for this tutorial example I shall select No to the above prompt.

After this a job summary of what the program is going to do is displayed so you have one final opportunity to cancel the operation (by pressing the No button) if it is not sure you have correctly selected all the right options (Figure 7).

Job Summary	×
You have selected to do the following:	
Move images from "C:\Users\Rod\onedrive\rod\pictures\Camera Roll\Helen's Photos or Videos to Sort" to your Photos folder sorting them into Year and month subfolders based on when they were acquired. These subfolders shall be located inside your system Photos folder.	
Please confirm you want to continue by pushing the Yes button below.	
<u>Y</u> es <u>N</u> o	

Figure 7: A final confirmation question is presented that gives the operator one final opportunity to quit the program before it begins to move photos/videos from the selected folder into the appropriate year and month subfolders.

Note although this program does not delete anything it can be moving hundreds of files into different subfolders. Interestingly, (as I shall show in section 6.4, page 21) it is possible to use options 3 or 4 to undo this action if you are moving images from your default pictures folder into year and month subfolders. However, you cannot use the program to undo options 3 and 4, where you are searching folders for images and or videos from user specified folders to move into the images and videos folders, or our option where we are looking at images inside a subfolder inside the Pictures folder, so you still need to be careful.

Once you push Yes to the continue prompt above, an Internet Explorer 11 window is open and you will quickly see all the files that the program is moving. When the program completes the screen will look similar to Figure 8.



Program Completed Successfully.	🏉 Sorting video or image files into their respective years Please do not close this window unt - Internet Explorer	-		\times
 20230904_102459 jpg moved to subfolder C:\Users\Rod\onedrive\rod\pictures\2023 Photos\September 20220905_17864 jpg moved to subfolder C:\Users\Rod\onedrive\rod\pictures\2023 Photos\September 20220905_17864 jpg moved to subfolder C:\Users\Rod\onedrive\rod\pictures\2023 Photos\September 20220905_170732 jpg moved to subfolder C:\Users\Rod\onedrive\rod\pictures\2023 Photos\September 20220905_1707543 jpg moved to subfolder C:\Users\Rod\onedrive\rod\pictures\2023 Photos\September 20220905_1705743 jpg moved to subfolder C:\Users\Rod\onedrive\rod\pictures\2023 Photos\September 20220905_170214 jpg moved to subfolder C:\Users\Rod\onedrive\rod\pictures\2023 Photos\September 20220903_170141 jpg moved to subfolder C:\Users\Rod\onedrive\rod\pictures\2023 Photos\September 20220903_167011 jpg moved to subfolder C:\Users\Rod\onedrive\rod\pictures\2023 Photos\September 20220903_165181 jpg moved to subfolder C:\Users\Rod\onedrive\rod\pictures\2023 Photos\September 20220903_1652477 jpg moved to subfolder C:\Users\Rod\onedrive\rod\pictures\2023 Photos\September 20220903_151814 jpg moved to subfolder C:\Users\Rod\onedrive\rod\pictures\2023 Photos\September 20220903_151814 jpg moved to subfolder C:\Users\Rod\onedrive\rod\pi	Program Completed Successfully.			-
 20230903_173629_jpg moved to subfolder C:Users'Rod onedrive'rod pictures'2023 Photos'September 20230903_1710743_jpg moved to subfolder C:Users'Rod onedrive'rod pictures'2023 Photos'September 20230903_170733_jpg moved to subfolder C:Users'Rod onedrive'rod pictures'2023 Photos'September 20230903_170534_jpg moved to subfolder C:Users'Rod onedrive'rod pictures'2023 Photos'September 20230903_170141_jpg moved to subfolder C:Users'Rod onedrive'rod pictures'2023 Photos'September 20230903_170141_jpg moved to subfolder C:Users'Rod onedrive'rod pictures'2023 Photos'September 20230903_170101_jpg moved to subfolder C:Users'Rod onedrive'rod pictures'2023 Photos'September 20230903_165845_jpg moved to subfolder C:Users'Rod onedrive'rod pictures'2023 Photos'September 20230903_165846_jpg moved to subfolder C:Users'Rod onedrive'rod pictures'2023 Photos'September 20230903_165846_jpg moved to subfolder C:Users'Rod onedrive'rod pictures'2023 Photos'September 20230903_165846_jpg moved to subfolder C:Users'Rod onedrive'rod pictures'2023 Photos'September 20230903_15814_jpg moved to subfolder C:Users'Rod onedrive'rod pictures'2023 Photos'Septembe	You can now close this window if you like.			
 20230903 171809 jpg moved to subfolder C:Users'Rodionedrive'rod'pictures!2023 Photos'September 20230903 171749 jpg moved to subfolder C:Users'Rodionedrive'rod'pictures!2023 Photos'September 20230903 170733 jpg moved to subfolder C:Users'Rodionedrive'rod'pictures!2023 Photos'September 20230903 170534 jpg moved to subfolder C:Users'Rodionedrive'rod'pictures!2023 Photos'September 20230903 170534 jpg moved to subfolder C:Users'Rodionedrive'rod'pictures!2023 Photos'September 20230903 170534 jpg moved to subfolder C:Users'Rodionedrive'rod'pictures!2023 Photos'September 20230903 170147 jpg moved to subfolder C:Users'Rodionedrive'rod'pictures!2023 Photos'September 20230903 170141 jpg moved to subfolder C:Users'Rodionedrive'rod'pictures!2023 Photos'September 20230903 170114 jpg moved to subfolder C:Users'Rodionedrive'rod'pictures!2023 Photos'September 20230903 170101 jpg moved to subfolder C:Users'Rodionedrive'rod'pictures!2023 Photos'September 20230903 165845 jpg moved to subfolder C:Users'Rodionedrive'rod'pictures!2023 Photos'September 20230903 165845 jpg moved to subfolder C:Users'Rodionedrive'rod'pictures!2023 Photos'September 20230903 165845 jpg moved to subfolder C:Users'Rodionedrive'rod'pictures!2023 Photos'September 20230903 165846 jpg moved to subfolder C:Users'Rodionedrive'rod'pictures!2023 Photos'September 20230903 15137 jpg moved to subfolder C:Users'Rodionedrive'rod'pictures!2023 Photos'September 20230903 152447 jpg moved to subfolder C:Users'Rodionedrive'rod'pictures!2023 Photos'September 20230903 151814 jpg moved to subfolder C:Users'Rodionedrive'rod'pictures!2023 Photos'September 20230903 151812 jpg moved to subfolder C:Users'Rodionedrive'rod'pictures!2023 Photos'September 20230903 151812 jpg moved to subfolder C:Users'Rodionedrive'rod'pictures!2023 Photos'Septe				
 20230903_171804.jpg moved to subfolder C:\Users\Rod\onedrive\rod\pictures\2023 Photos\September 20230903_170732.jpg moved to subfolder C:\Users\Rod\onedrive\rod\pictures\2023 Photos\September 20230903_170732.jpg moved to subfolder C:\Users\Rod\onedrive\rod\pictures\2023 Photos\September 20230903_170354.jpg moved to subfolder C:\Users\Rod\onedrive\rod\pictures\2023 Photos\September 20230903_170359.jpg moved to subfolder C:\Users\Rod\onedrive\rod\pictures\2023 Photos\September 20230903_170359.jpg moved to subfolder C:\Users\Rod\onedrive\rod\pictures\2023 Photos\September 20230903_170141.jpg moved to subfolder C:\Users\Rod\onedrive\rod\pictures\2023 Photos\September 20230903_170141.jpg moved to subfolder C:\Users\Rod\onedrive\rod\pictures\2023 Photos\September 20230903_165915.jpg moved to subfolder C:\Users\Rod\onedrive\rod\pictures\2023 Photos\September 20230903_15232.jpg moved to subfolder C:\Users\Rod\onedrive\rod\pictures\2023 Photos\September 20230903_151441.jpg moved to subfolder C:\Users\Rod\onedrive\rod\pictures\2023 Photos\September 20230903_151441.jpg moved to subfolder C:\Users\Rod\onedrive\rod\pictures\2023 Photos\September 20230903_15141.jpg moved to subfolder C:\Users\Rod\onedrive\rod\pictures\2023 Photos\September 20230903_1518141.jpg moved to subfolder C:\Users\Rod\onedrive\rod\picture				
 4. 20230903_171749_jpg moved to subfolder C:\Users\Rod\onedrive\rod\pictures\2023 Photos\September 5. 20230903_17032_jpg moved to subfolder C:\Users\Rod\onedrive\rod\pictures\2023 Photos\September 7. 20230903_170354_jpg moved to subfolder C:\Users\Rod\onedrive\rod\pictures\2023 Photos\September 8. 20230903_170357_jpg moved to subfolder C:\Users\Rod\onedrive\rod\pictures\2023 Photos\September 7. 20230903_170359_jpg moved to subfolder C:\Users\Rod\onedrive\rod\pictures\2023 Photos\September 7. 20230903_170351_jpg moved to subfolder C:\Users\Rod\onedrive\rod\pictures\2023 Photos\September 7. 20230903_170101_jpg moved to subfolder C:\Users\Rod\onedrive\rod\pictures\2023 Photos\September 7. 20230903_16584_jpg moved to subfolder C:\Users\Rod\onedrive\rod\pictures\2023 Photos\September 7. 20230903_16584_jpg moved to subfolder C:\Users\Rod\onedrive\rod\pictures\2023 Photos\September 7. 20230903_165187_jpg moved to subfolder C:\Users\Rod\onedrive\rod\pictures\2023 Photos\September 7. 20230903_165187_jpg moved to subfolder C:\Users\Rod\onedrive\rod\pictures\2023 Photos\September 7. 20230903_15242_jpg moved to subfolder C:\Users\Rod\onedrive\rod\pictures\2023 Photos\September 7. 20230903_15242_jpg moved to subfolder C:\Users\Rod\onedrive\rod\pictures\2023 Photos\September 7. 20230903_151814_jpg moved to subfolder C:\Users\Rod\onedrive\rod\pictures\2023 Photos\September 7. 20230903_151745_jpg moved to subfolder C:\Users\Rod\onedrive\rod\pictures\2023 Photos\September 7. 20230903_151814_jpg				
 20230903_170732_jpg moved to subfolder C:\Users\Rod\onedrive\rod\pictures\2023 Photos\September 20230903_170534, jpg moved to subfolder C:\Users\Rod\onedrive\rod\pictures\2023 Photos\September 20230903_170547, jpg moved to subfolder C:\Users\Rod\onedrive\rod\pictures\2023 Photos\September 20230903_170214, jpg moved to subfolder C:\Users\Rod\onedrive\rod\pictures\2023 Photos\September 20230903_170214, jpg moved to subfolder C:\Users\Rod\onedrive\rod\pictures\2023 Photos\September 20230903_170141, jpg moved to subfolder C:\Users\Rod\onedrive\rod\pictures\2023 Photos\September 20230903_165915, jpg moved to subfolder C:\Users\Rod\onedrive\rod\pictures\2023 Photos\September 20230903_152477, jpg moved to subfolder C:\Users\Rod\onedrive\rod\pictures\2023 Photos\September 20230903_151745, jpg moved to subfolder C:\Users\Rod\o				
 20230903_170534.jpg moved to subfolder C:\Users\Rod\onedrive\rod\pictures\2023 Photos\September 20230903_170457.jpg moved to subfolder C:\Users\Rod\onedrive\rod\pictures\2023 Photos\September 20230903_170359.jpg moved to subfolder C:\Users\Rod\onedrive\rod\pictures\2023 Photos\September 20230903_170111.jpg moved to subfolder C:\Users\Rod\onedrive\rod\pictures\2023 Photos\September 20230903_170101.jpg moved to subfolder C:\Users\Rod\onedrive\rod\pictures\2023 Photos\September 20230903_170101.jpg moved to subfolder C:\Users\Rod\onedrive\rod\pictures\2023 Photos\September 20230903_165846.jpg moved to subfolder C:\Users\Rod\onedrive\rod\pictures\2023 Photos\September 20230903_16547.jpg moved to subfolder C:\Users\Rod\onedrive\rod\pictures\2023 Photos\September 20230903_15247.jpg moved to subfolder C:\Users\Rod\onedrive\rod\pictures\2023 Photos\September 20230903_151814.jpg moved to subfolder C:\Users\Rod\onedrive\rod\pictures\2023 Photos\September 20230903_151814.jpg moved to subfolder C:\Users\Rod\onedrive\rod\pictures\2023 Photos\September 20230903_151748.jpg moved to subfolder C:\Users\Rod\onedrive\rod\pictures\2023 Photos\September 20230903_151748.jpg moved to subfolder C:\Users\Rod\onedrive\rod\pictures\2023 Photos\September 20230903_151763 20230903_151763 20230903_151763 jpg moved to subfolder C:\Users\Rod\onedrive\rod\pictures\2023 Photos\September 20230903_151763 jpg moved to subfolder C:\Users\Rod\onedrive\rod\pictures\2023 Ph				
 20230903_170534.jpg moved to subfolder C:\Users\Rod\onedrive\rod\pictures\2023 Photos\September 20230903_170359_jpg moved to subfolder C:\Users\Rod\onedrive\rod\pictures\2023 Photos\September 20230903_170359_jpg moved to subfolder C:\Users\Rod\onedrive\rod\pictures\2023 Photos\September 20230903_170141_jpg moved to subfolder C:\Users\Rod\onedrive\rod\pictures\2023 Photos\September 20230903_170114_jpg moved to subfolder C:\Users\Rod\onedrive\rod\pictures\2023 Photos\September 20230903_17011_jpg moved to subfolder C:\Users\Rod\onedrive\rod\pictures\2023 Photos\September 20230903_1651137_jpg moved to subfolder C:\Users\Rod\onedrive\rod\pictures\2023 Photos\September 20230903_1651137_jpg moved to subfolder C:\Users\Rod\onedrive\rod\pictures\2023 Photos\September 20230903_16540_jpg moved to subfolder C:\Users\Rod\onedrive\rod\pictures\2023 Photos\September 20230903_16400_jpg moved to subfolder C:\Users\Rod\onedrive\rod\pictures\2023 Photos\September 20230903_15440_jpg moved to subfolder C:\Users\Rod\onedrive\rod\pictures\2023 Photos\September 20230903_151223_jpg moved to subfolder C:\Users\Rod\onedrive\rod\pictures\2023 Photos\September 20230903_151814_jpg moved to subfolder C:\Users\Rod\onedrive\rod\pictures\2023 Photos\September 20230903_151814_jpg moved to subfolder C:\Users\Rod\onedrive\rod\pictures\2023 Photos\September 20230903_15177_jpg moved to subfolder C:\Users\Rod\onedrive\rod\pictures\2023 Photos\September 20230903_151743_jpg moved to subfolder C:\Users\Rod\onedrive\rod\pictures\2023 Photos\September 20230903_151743_jpg moved to subfolder C:\Users\Rod\onedrive\rod\pictures\2023 Photos\September 20230903_151743_jpg moved to subfolder C:\Users\Rod\onedrive\rod\pictures\2023 Photos\September 20230903_151629_jpg moved to subfolder C:\Users\Rod\onedrive\rod\pictures\				
 20230903_170457,jpg moved to subfolder C:\Users\Rod\onedrive\rod\pictures\2023 Photos\September 20230903_170214j jpg moved to subfolder C:\Users\Rod\onedrive\rod\pictures\2023 Photos\September 20230903_170141,jpg moved to subfolder C:\Users\Rod\onedrive\rod\pictures\2023 Photos\September 20230903_1701101,jpg moved to subfolder C:\Users\Rod\onedrive\rod\pictures\2023 Photos\September 20230903_165915 jpg moved to subfolder C:\Users\Rod\onedrive\rod\pictures\2023 Photos\September 20230903_165915 jpg moved to subfolder C:\Users\Rod\onedrive\rod\pictures\2023 Photos\September 20230903_165816 jpg moved to subfolder C:\Users\Rod\onedrive\rod\pictures\2023 Photos\September 20230903_1650137 jpg moved to subfolder C:\Users\Rod\onedrive\rod\pictures\2023 Photos\September 20230903_165021 jpg moved to subfolder C:\Users\Rod\onedrive\rod\pictures\2023 Photos\September 20230903_165247,jpg moved to subfolder C:\Users\Rod\onedrive\rod\pictures\2023 Photos\September 20230903_151247,jpg moved to subfolder C:\Users\Rod\onedrive\rod\pictures\2023 Photos\September 20230903_151812,jpg moved to subfolder C:\Users\Rod\onedrive\rod\pictures\2023 Photos\September 20230903_151812,jpg moved to subfolder C:\Users\Rod\onedrive\rod\pictures\2023 Photos\September 20230903_151748,jpg moved to subfolder C:\Users\Rod\onedrive\rod\pictures\2023 Photos\September 20230903_151645,jpg moved to subfolder C:\Users\Rod\onedrive\rod\pictures\2023 Photos\September 20230903_151645,jpg moved to subfolder C:\Users\Rod\onedrive\rod\pic				
 20230903_170359.jpg moved to subfolder C:\Users\Rod\onedrive\rod\pictures\2023 Photos\September 20230903_17011, jpg moved to subfolder C:\Users\Rod\onedrive\rod\pictures\2023 Photos\September 20230903_165846.jpg moved to subfolder C:\Users\Rod\onedrive\rod\pictures\2023 Photos\September 20230903_16546.jpg moved to subfolder C:\Users\Rod\onedrive\rod\pictures\2023 Photos\September 20230903_15247.jpg moved to subfolder C:\Users\Rod\onedrive\rod\pictures\2023 Photos\September 20230903_15242.jpg moved to subfolder C:\Users\Rod\onedrive\rod\pictures\2023 Photos\September 20230903_151814.jpg moved to subfolder C:\Users\Rod\onedrive\rod\pictures\2023 Photos\September 20230903_151814.jpg moved to subfolder C:\Users\Rod\onedrive\rod\pictures\2023 Photos\September 20230903_151814.jpg moved to subfolder C:\Users\Rod\onedrive\rod\pictures\2023 Photos\September 20230903_151748.jpg moved to subfolder C:\Users\Rod\onedrive\rod\pictures\2023 Photos\September 20230903_151769.jpg moved to subfolder C:\Users\Rod\onedrive\rod\pictures\2023 Photos\September 20230903_151645.jpg moved to subfolder C:\Users\Rod\onedrive\rod\pictures\				
 20230903_170214.jpg moved to subfolder C:\Users\Rod\onedrive\rod\pictures\2023 Photos\September 20230903_170114.jpg moved to subfolder C:\Users\Rod\onedrive\rod\pictures\2023 Photos\September 20230903_1651137.jpg moved to subfolder C:\Users\Rod\onedrive\rod\pictures\2023 Photos\September 20230903_1651137.jpg moved to subfolder C:\Users\Rod\onedrive\rod\pictures\2023 Photos\September 20230903_1651137.jpg moved to subfolder C:\Users\Rod\onedrive\rod\pictures\2023 Photos\September 20230903_165400.jpg moved to subfolder C:\Users\Rod\onedrive\rod\pictures\2023 Photos\September 20230903_164600.jpg moved to subfolder C:\Users\Rod\onedrive\rod\pictures\2023 Photos\September 20230903_152232.jpg moved to subfolder C:\Users\Rod\onedrive\rod\pictures\2023 Photos\September 20230903_151223.jpg moved to subfolder C:\Users\Rod\onedrive\rod\pictures\2023 Photos\September 20230903_151223.jpg moved to subfolder C:\Users\Rod\onedrive\rod\pictures\2023 Photos\September 20230903_151814.jpg moved to subfolder C:\Users\Rod\onedrive\rod\pictures\2023 Photos\September 20230903_151743.jpg moved to subfolder C:\Users\Rod\onedrive\rod\pictures\2023 Photos\September 20230903_151629.jpg moved to subfolder C:\Users\Rod\onedrive\rod\pictures\2023 Photos\September 20230903_151629.jpg moved to subfolder C:\Users\Rod\onedrive\rod\pictures\2023 Photos\September 20230903_151629.jpg moved to subfolder C:\Users\Rod\onedrive\rod\pictures\2023 Photos\September 20230903_13503.jpg moved to subfolder C:\Users\Rod\onedrive\rod\pict				
 20230903_170141.jpg moved to subfolder C:\Users\Rod\onedrive\rod\pictures\2023 Photos\September 20230903_165915.jpg moved to subfolder C:\Users\Rod\onedrive\rod\pictures\2023 Photos\September 20230903_165816.jpg moved to subfolder C:\Users\Rod\onedrive\rod\pictures\2023 Photos\September 20230903_165816.jpg moved to subfolder C:\Users\Rod\onedrive\rod\pictures\2023 Photos\September 20230903_164501.jpg moved to subfolder C:\Users\Rod\onedrive\rod\pictures\2023 Photos\September 20230903_164501.jpg moved to subfolder C:\Users\Rod\onedrive\rod\pictures\2023 Photos\September 20230903_164501.jpg moved to subfolder C:\Users\Rod\onedrive\rod\pictures\2023 Photos\September 20230903_152447.jpg moved to subfolder C:\Users\Rod\onedrive\rod\pictures\2023 Photos\September 20230903_151814.jpg moved to subfolder C:\Users\Rod\onedrive\rod\pictures\2023 Photos\September 20230903_151812.jpg moved to subfolder C:\Users\Rod\onedrive\rod\pictures\2023 Photos\September 20230903_151748.jpg moved to subfolder C:\Users\Rod\onedrive\rod\pictures\2023 Photos\September 20230903_151645.jpg moved to subfolder C:\Users\Rod\onedrive\rod\pictures\2023 Photos\September 20230903_15303.jpg moved to subfolder C:\Users\Rod\onedrive\rod\picture				
 20230903_170101.jpg moved to subfolder C:\Users\Rod\onedrive\rod\pictures\2023 Photos\September 20230903_165846.jpg moved to subfolder C:\Users\Rod\onedrive\rod\pictures\2023 Photos\September 20230903_152473.jpg moved to subfolder C:\Users\Rod\onedrive\rod\pictures\2023 Photos\September 20230903_15242.jpg moved to subfolder C:\Users\Rod\onedrive\rod\pictures\2023 Photos\September 20230903_151814.jpg moved to subfolder C:\Users\Rod\onedrive\rod\pictures\2023 Photos\September 20230903_151748.jpg moved to subfolder C:\Users\Rod\onedrive\rod\pictures\2023 Photos\September 20230903_151745.jpg moved to subfolder C:\Users\Rod\onedrive\rod\pictures\2023 Photos\September 20230903_15176.jpg moved to subfolder C:\Users\Rod\onedrive\rod\pictures\2023 Photos\September 20230903_151645.jpg moved to subfolder C:\Users\Rod\onedrive\rod\pictures\2023 Photos\September 20230903_151645.jpg moved to subfolder C:\Users\Rod\onedrive\rod\pictures\2023 Photos\September 20230903_151645.jpg moved to subfolder C:\Users\Rod\onedrive\rod\pictures\2023 Photos\September 20230903_15303.jpg moved to subfolder C:\Users\Rod\onedrive\rod\pictures\2023 Photos\September 20230903_134901.jpg moved to subfolder C:\Users\Rod\onedrive\rod\pictures\				
 20230903_165915.jpg moved to subfolder C:\Users\Rod\onedrive\rod\pictures\2023 Photos\September 20230903_165137.jpg moved to subfolder C:\Users\Rod\onedrive\rod\pictures\2023 Photos\September 20230903_165137.jpg moved to subfolder C:\Users\Rod\onedrive\rod\pictures\2023 Photos\September 20230903_152232.jpg moved to subfolder C:\Users\Rod\onedrive\rod\pictures\2023 Photos\September 20230903_152232.jpg moved to subfolder C:\Users\Rod\onedrive\rod\pictures\2023 Photos\September 20230903_152232.jpg moved to subfolder C:\Users\Rod\onedrive\rod\pictures\2023 Photos\September 20230903_151814.jpg moved to subfolder C:\Users\Rod\onedrive\rod\pictures\2023 Photos\September 20230903_151814.jpg moved to subfolder C:\Users\Rod\onedrive\rod\pictures\2023 Photos\September 20230903_151748.jpg moved to subfolder C:\Users\Rod\onedrive\rod\pictures\2023 Photos\September 20230903_151775.jpg moved to subfolder C:\Users\Rod\onedrive\rod\pictures\2023 Photos\September 20230903_151775.jpg moved to subfolder C:\Users\Rod\onedrive\rod\pictures\2023 Photos\September 20230903_151776.jpg moved to subfolder C:\Users\Rod\onedrive\rod\pictures\2023 Photos\September 20230903_151625.jpg moved to subfolder C:\Users\Rod\onedrive\rod\pictures\2023 Photos\September 20230903_151629.jpg moved to subfolder C:\Users\Rod\onedrive\rod\pictures\2023 Photos\September 20230903_151629.jpg moved to subfolder C:\Users\Rod\onedrive\rod\pictures\2023 Photos\September 20230903_151629.jpg moved to subfolder C:\Users\Rod\onedrive\rod\pictures\2023 Photos\September 20230903_115223.jpg moved to subfolder C:\Users\Rod\onedrive\rod\pictures\2023 Photos\September 20230903_115223.jpg moved to subfolder C:\Users\Rod\onedrive\rod\pictures\2023 Photos\September 20230903_113503.jpg moved to subfolder C:\Users\Rod\onedrive\rod\pictur				
 20230903_165846.jpg moved to subfolder C:\Users\Rod\onedrive\rod\pictures\2023 Photos\September 20230903_164501.jpg moved to subfolder C:\Users\Rod\onedrive\rod\pictures\2023 Photos\September 20230903_152447.jpg moved to subfolder C:\Users\Rod\onedrive\rod\pictures\2023 Photos\September 20230903_152247.jpg moved to subfolder C:\Users\Rod\onedrive\rod\pictures\2023 Photos\September 20230903_151814.jpg moved to subfolder C:\Users\Rod\onedrive\rod\pictures\2023 Photos\September 20230903_151812.jpg moved to subfolder C:\Users\Rod\onedrive\rod\pictures\2023 Photos\September 20230903_151812.jpg moved to subfolder C:\Users\Rod\onedrive\rod\pictures\2023 Photos\September 20230903_151812.jpg moved to subfolder C:\Users\Rod\onedrive\rod\pictures\2023 Photos\September 20230903_151748.jpg moved to subfolder C:\Users\Rod\onedrive\rod\pictures\2023 Photos\September 20230903_151748.jpg moved to subfolder C:\Users\Rod\onedrive\rod\pictures\2023 Photos\September 20230903_151748.jpg moved to subfolder C:\Users\Rod\onedrive\rod\pictures\2023 Photos\September 20230903_151645.jpg moved to subfolder C:\Users\Rod\onedrive\rod\pictures\2023 Photos\September 20230903_13503.jpg moved to subfolder C:\Users\Rod\onedrive\rod\pictures\2023 Photos\September 20230903_134903.jpg moved to subfolder C:\Users\Rod\onedrive\rod\pictures\2023 Photos\September 20230903_134903.jpg moved to subfolder C:\Users\Rod\onedrive\rod\picture				
 20230903_165137.jpg moved to subfolder C:\Users\Rod\onedrive\rod\pictures\2023 Photos\September 20230903_164600.jpg moved to subfolder C:\Users\Rod\onedrive\rod\pictures\2023 Photos\September 20230903_152423.jpg moved to subfolder C:\Users\Rod\onedrive\rod\pictures\2023 Photos\September 20230903_151814.jpg moved to subfolder C:\Users\Rod\onedrive\rod\pictures\2023 Photos\September 20230903_151814.jpg moved to subfolder C:\Users\Rod\onedrive\rod\pictures\2023 Photos\September 20230903_151814.jpg moved to subfolder C:\Users\Rod\onedrive\rod\pictures\2023 Photos\September 20230903_151812,jpg moved to subfolder C:\Users\Rod\onedrive\rod\pictures\2023 Photos\September 20230903_151748.jpg moved to subfolder C:\Users\Rod\onedrive\rod\pictures\2023 Photos\September 20230903_151748.jpg moved to subfolder C:\Users\Rod\onedrive\rod\pictures\2023 Photos\September 20230903_151748.jpg moved to subfolder C:\Users\Rod\onedrive\rod\pictures\2023 Photos\September 20230903_151763.jpg moved to subfolder C:\Users\Rod\onedrive\rod\pictures\2023 Photos\September 20230903_1517645.jpg moved to subfolder C:\Users\Rod\onedrive\rod\pictures\2023 Photos\September 20230903_151645.jpg moved to subfolder C:\Users\Rod\onedrive\rod\pictures\2023 Photos\September 20230903_151645.jpg moved to subfolder C:\Users\Rod\onedrive\rod\pictures\2023 Photos\September 20230903_15303.jpg moved to subfolder C:\Users\Rod\onedrive\rod\pictures\2023 Photos\September 20230903_13491.jpg moved to subfolder C:\Users\Rod\onedrive\rod\pictures\2023 Photos\September 20230903_13490.jpg moved to subfolder C:\Users\Rod\onedrive\rod\pictures\2023 Photos\September 20230903_132338.jpg moved to subfolder C:\Users\Rod\onedrive\rod\pictures\2023 Photos\September 20230903_132338.jpg moved to subfolder C:\Users\Rod\onedrive\rod\pictures				
 20230903_164600.jpg moved to subfolder C:\Users\Rod\onedrive\rod\pictures\2023 Photos\September 20230903_152247.jpg moved to subfolder C:\Users\Rod\onedrive\rod\pictures\2023 Photos\September 20230903_15121.jpg moved to subfolder C:\Users\Rod\onedrive\rod\pictures\2023 Photos\September 20230903_151814.jpg moved to subfolder C:\Users\Rod\onedrive\rod\pictures\2023 Photos\September 20230903_151814.jpg moved to subfolder C:\Users\Rod\onedrive\rod\pictures\2023 Photos\September 20230903_151814.jpg moved to subfolder C:\Users\Rod\onedrive\rod\pictures\2023 Photos\September 20230903_151737.jpg moved to subfolder C:\Users\Rod\onedrive\rod\pictures\2023 Photos\September 20230903_151745.jpg moved to subfolder C:\Users\Rod\onedrive\rod\pictures\2023 Photos\September 20230903_151768.jpg moved to subfolder C:\Users\Rod\onedrive\rod\pictures\2023 Photos\September 20230903_151645.jpg moved to subfolder C:\Users\Rod\onedrive\rod\pictures\2023 Photos\September 20230903_151645.jpg moved to subfolder C:\Users\Rod\onedrive\rod\pictures\2023 Photos\September 20230903_151645.jpg moved to subfolder C:\Users\Rod\onedrive\rod\pictures\2023 Photos\September 20230903_145841.jpg moved to subfolder C:\Users\Rod\onedrive\rod\pictures\2023 Photos\September 20230903_145841.jpg moved to subfolder C:\Users\Rod\onedrive\rod\pictures\2023 Photos\September 20230903_145841.jpg moved to subfolder C:\Users\Rod\onedrive\rod\pictures\2023 Photos\September 20230903_134910.jpg moved to subfolder C:\Users\Rod\onedrive\rod\pictures\2023 Photos\September 20230903_134910.jpg moved to subfolder C:\Users\Rod\onedrive\rod\pictures\2023 Photos\September 20230903_13423.jpg moved to subfolder C:\Users\Rod\onedrive\rod\pictures\2023 Photos\September 20230903_13233.jpg moved to subfolder C:\Users\Rod\onedrive\rod\pictures\				
 20230903_152447.jpg moved to subfolder C:\Users\Rod\onedrive\rod\pictures\2023 Photos\September 20230903_151814.jpg moved to subfolder C:\Users\Rod\onedrive\rod\pictures\2023 Photos\September 20230903_151812.jpg moved to subfolder C:\Users\Rod\onedrive\rod\pictures\2023 Photos\September 20230903_151812.jpg moved to subfolder C:\Users\Rod\onedrive\rod\pictures\2023 Photos\September 20230903_151748.jpg moved to subfolder C:\Users\Rod\onedrive\rod\pictures\2023 Photos\September 20230903_151748.jpg moved to subfolder C:\Users\Rod\onedrive\rod\pictures\2023 Photos\September 20230903_151748.jpg moved to subfolder C:\Users\Rod\onedrive\rod\pictures\2023 Photos\September 20230903_151708.jpg moved to subfolder C:\Users\Rod\onedrive\rod\pictures\2023 Photos\September 20230903_151645.jpg moved to subfolder C:\Users\Rod\onedrive\rod\pictures\2023 Photos\September 20230903_145841.jpg moved to subfolder C:\Users\Rod\onedrive\rod\pictures\2023 Photos\September 20230903_134910.jpg moved to subfolder C:\Users\Rod\onedrive\rod\pictures\2023 Photos\September 20230903_134910.jpg moved to subfolder C:\Users\Rod\onedrive\rod\pictures\2023 Photos\September 20230903_134903.jpg moved to subfolder C:\Users\Rod\onedrive\rod\pictures\2023 Photos\September 20230903_13238.jpg moved to subfolder C:\Users\Rod\onedrive\rod\pictures\2023 Photos\September 20230903_132325.jpg moved to subfolder C:\Users\Rod\onedrive\rod\pictures\2023 Photos\September 20230903_13325.jpg moved to subfolder C:\Users\Rod\onedrive\rod\pictures				
 20230903_151814.jpg moved to subfolder C:\Users\Rod\onedrive\rod\pictures\2023 Photos\September 20230903_151812.jpg moved to subfolder C:\Users\Rod\onedrive\rod\pictures\2023 Photos\September 20230903_151748.jpg moved to subfolder C:\Users\Rod\onedrive\rod\pictures\2023 Photos\September 20230903_151778.jpg moved to subfolder C:\Users\Rod\onedrive\rod\pictures\2023 Photos\September 20230903_151785.jpg moved to subfolder C:\Users\Rod\onedrive\rod\pictures\2023 Photos\September 20230903_151785.jpg moved to subfolder C:\Users\Rod\onedrive\rod\pictures\2023 Photos\September 20230903_151625.jpg moved to subfolder C:\Users\Rod\onedrive\rod\pictures\2023 Photos\September 20230903_151629.jpg moved to subfolder C:\Users\Rod\onedrive\rod\pictures\2023 Photos\September 20230903_151629.jpg moved to subfolder C:\Users\Rod\onedrive\rod\pictures\2023 Photos\September 20230903_151629.jpg moved to subfolder C:\Users\Rod\onedrive\rod\pictures\2023 Photos\September 20230903_13500.jpg moved to subfolder C:\Users\Rod\onedrive\rod\pictures\2023 Photos\September 20230903_134903.jpg moved to subfolder C:\Users\Rod\onedrive\rod\pictures\2023 Photos\September 20230903_134903.jpg moved to subfolder C:\Users\Rod\onedrive\rod\pictures\2023 Photos\September 20230903_134903.jpg moved to subfolder C:\Users\Rod\onedrive\rod\pictures\2023 Photos\September 20230903_132338.jpg moved to subfolder C:\Users\Rod\onedrive\rod\pictures\2023 Photos\September 20230903_132338.jpg moved to subfolder C:\Users\Rod\onedrive\rod\pictures\2023 Photos\September 20230903_132338.jpg moved to subfolder C:\Users\Rod\onedrive\rod\pictures\2023 Photos\September 20230903_132325.jpg moved to subfolder C:\Users\Rod\onedrive\rod\pictures\2023 Photos\September 20230903_13321.jpg moved to subfolder C:\Users\Rod\onedrive\rod\pictures				
 20230903_151812.jpg moved to subfolder C:\Users\Rod\onedrive\rod\pictures\2023 Photos\September 20230903_151748.jpg moved to subfolder C:\Users\Rod\onedrive\rod\pictures\2023 Photos\September 20230903_151773 jpg moved to subfolder C:\Users\Rod\onedrive\rod\pictures\2023 Photos\September 20230903_151768.jpg moved to subfolder C:\Users\Rod\onedrive\rod\pictures\2023 Photos\September 20230903_151768.jpg moved to subfolder C:\Users\Rod\onedrive\rod\pictures\2023 Photos\September 20230903_151645.jpg moved to subfolder C:\Users\Rod\onedrive\rod\pictures\2023 Photos\September 20230903_151645.jpg moved to subfolder C:\Users\Rod\onedrive\rod\pictures\2023 Photos\September 20230903_151629.jpg moved to subfolder C:\Users\Rod\onedrive\rod\pictures\2023 Photos\September 20230903_145841.jpg moved to subfolder C:\Users\Rod\onedrive\rod\pictures\2023 Photos\September 20230903_134903.jpg moved to subfolder C:\Users\Rod\onedrive\rod\pictures\2023 Photos\September 20230903_13238.jpg moved to subfolder C:\Users\Rod\onedrive\rod\pictures\2023 Photos\September 20230903_13225.jpg moved to subfolder C:\Users\Rod\onedrive\rod\pictures\2023 Photos\September 20230903_13325.jpg moved to subfolder C:\Users\Rod\onedrive\rod\pictures\202	18. 20230903 152232.jpg moved to subfolder C:\Users\Rod\onedrive\rod\pictures\2023 Photos\September			
 20230903_151748.jpg moved to subfolder C:\Users\Rod\onedrive\rod\pictures\2023 Photos\September 20230903_151776.jpg moved to subfolder C:\Users\Rod\onedrive\rod\pictures\2023 Photos\September 20230903_151768.jpg moved to subfolder C:\Users\Rod\onedrive\rod\pictures\2023 Photos\September 20230903_151645.jpg moved to subfolder C:\Users\Rod\onedrive\rod\pictures\2023 Photos\September 20230903_151769.jpg moved to subfolder C:\Users\Rod\onedrive\rod\pictures\2023 Photos\September 20230903_153649.jpg moved to subfolder C:\Users\Rod\onedrive\rod\pictures\2023 Photos\September 20230903_145841.jpg moved to subfolder C:\Users\Rod\onedrive\rod\pictures\2023 Photos\September 20230903_135030.jpg moved to subfolder C:\Users\Rod\onedrive\rod\pictures\2023 Photos\September 20230903_135493.jpg moved to subfolder C:\Users\Rod\onedrive\rod\pictures\2023 Photos\September 20230903_134910.jpg moved to subfolder C:\Users\Rod\onedrive\rod\pictures\2023 Photos\September 20230903_134910.jpg moved to subfolder C:\Users\Rod\onedrive\rod\pictures\2023 Photos\September 20230903_13490.jpg moved to subfolder C:\Users\Rod\onedrive\rod\pictures\2023 Photos\September 20230903_132338.jpg moved to subfolder C:\Users\Rod\onedrive\rod\pictures\2023 Photos\September 20230903_132325.jpg moved to subfolder C:\Users\Rod\onedrive\rod\pictures\2023 Photos\September 20230903_13325.jpg moved to subfolder C:\Users\Rod\onedrive\rod\pictures\2023 Photos\September 20230903_13325.jpg moved to subfolder C:\Users\Rod\onedrive\rod\pictures\2023 Photos\September 20230903_130321.jpg moved to subfolder C:\Users\Rod\onedrive\rod\pictures\2023 Photos\September 20230903_130321.jpg moved to subfolder C:\Users\Rod\onedrive\rod\pictures\2023 Photos\September 20230903_130321.jpg moved to subfolder C:\Users\Rod\onedrive\rod\pictures\	19. 20230903 151814.jpg moved to subfolder C:\Users\Rod\onedrive\rod\pictures\2023 Photos\September			
 20230903_151737,jpg moved to subfolder C:\Users\Rod\onedrive\rod\pictures\2023 Photos\September 20230903_151708,jpg moved to subfolder C:\Users\Rod\onedrive\rod\pictures\2023 Photos\September 20230903_151645,jpg moved to subfolder C:\Users\Rod\onedrive\rod\pictures\2023 Photos\September 20230903_151629,jpg moved to subfolder C:\Users\Rod\onedrive\rod\pictures\2023 Photos\September 20230903_151629,jpg moved to subfolder C:\Users\Rod\onedrive\rod\pictures\2023 Photos\September 20230903_145841,jpg moved to subfolder C:\Users\Rod\onedrive\rod\pictures\2023 Photos\September 20230903_135030,jpg moved to subfolder C:\Users\Rod\onedrive\rod\pictures\2023 Photos\September 20230903_134903,jpg moved to subfolder C:\Users\Rod\onedrive\rod\pictures\2023 Photos\September 20230903_134903,jpg moved to subfolder C:\Users\Rod\onedrive\rod\pictures\2023 Photos\September 20230903_134903,jpg moved to subfolder C:\Users\Rod\onedrive\rod\pictures\2023 Photos\September 20230903_132338,jpg moved to subfolder C:\Users\Rod\onedrive\rod\pictures\2023 Photos\September 20230903_132338,jpg moved to subfolder C:\Users\Rod\onedrive\rod\pictures\2023 Photos\September 20230903_13232,jpg moved to subfolder C:\Users\Rod\onedrive\rod\pictures\2023 Photos\September 20230903_131825,jpg moved to subfolder C:\Users\Rod\onedrive\rod\pictures\2023 Photos\September 20230903_13031,jpg moved to subfolder C:\Users\Rod\onedrive\rod\pictures\2023 Photos\September 20230903_13031,jpg moved to subfolder C:\Users\Rod\onedrive\rod\pictures\2023 Photos\September 20230903_13021,jpg moved to subfolder C:\Users\Rod\onedrive\rod\pictures\2023 Photos\September 20230903_13021,jpg moved to subfolder C:\Users\Rod\onedrive\rod\pictures\2023 Photos\September 20230903_13021,jpg moved to subfolder C:\Users\Rod\onedrive\rod\pictures\202	20. 20230903_151812.jpg moved to subfolder C:\Users\Rod\onedrive\rod\pictures\2023 Photos\September			
 20230903_151708.jpg moved to subfolder C:\Users\Rod\onedrive\rod\pictures\2023 Photos\September 20230903_151645.jpg moved to subfolder C:\Users\Rod\onedrive\rod\pictures\2023 Photos\September 20230903_151629.jpg moved to subfolder C:\Users\Rod\onedrive\rod\pictures\2023 Photos\September 20230903_145841.jpg moved to subfolder C:\Users\Rod\onedrive\rod\pictures\2023 Photos\September 20230903_145841.jpg moved to subfolder C:\Users\Rod\onedrive\rod\pictures\2023 Photos\September 20230903_134903.jpg moved to subfolder C:\Users\Rod\onedrive\rod\pictures\2023 Photos\September 20230903_13238.jpg moved to subfolder C:\Users\Rod\onedrive\rod\pictures\2023 Photos\September 20230903_13225.jpg moved to subfolder C:\Users\Rod\onedrive\rod\pictures\2023 Photos\September 20230903_13225.jpg moved to subfolder C:\Users\Rod\onedrive\rod\pictures\2023 Photos\September 20230903_13321.jpg moved to subfolder C:\Users\Rod\onedrive\rod\pictures\2023 Photos\September 20230903_130321.jpg moved to subfolder C:\Users\Rod\onedrive\rod\pictures\2023 Photos\September 20230903_130321.jpg moved to subfolder C:\Users\Rod\onedrive\rod\pictures\2023 Photos\September 20230903_130321.jpg moved to subfolder C:\Users\Rod\onedrive\rod\pictures\2023 Photos\September 20230903_13021.jpg moved to subfolder C:\Users\Rod\onedrive\rod\pictures\2023 Photos\September 20230903_1304.jpg moved to subfolder C:\Users\Rod\onedrive\rod\pictures\2023	21. 20230903_151748.jpg moved to subfolder C:\Users\Rod\onedrive\rod\pictures\2023 Photos\September			
 20230903_151645.jpg moved to subfolder C:\Users\Rod\onedrive\rod\pictures\2023 Photos\September 20230903_151645.jpg moved to subfolder C:\Users\Rod\onedrive\rod\pictures\2023 Photos\September 20230903_145841.jpg moved to subfolder C:\Users\Rod\onedrive\rod\pictures\2023 Photos\September 20230903_135030.jpg moved to subfolder C:\Users\Rod\onedrive\rod\pictures\2023 Photos\September 20230903_134910.jpg moved to subfolder C:\Users\Rod\onedrive\rod\pictures\2023 Photos\September 20230903_134901.jpg moved to subfolder C:\Users\Rod\onedrive\rod\pictures\2023 Photos\September 20230903_134903.jpg moved to subfolder C:\Users\Rod\onedrive\rod\pictures\2023 Photos\September 20230903_134903.jpg moved to subfolder C:\Users\Rod\onedrive\rod\pictures\2023 Photos\September 20230903_13235.jpg moved to subfolder C:\Users\Rod\onedrive\rod\pictures\2023 Photos\September 20230903_13225.jpg moved to subfolder C:\Users\Rod\onedrive\rod\pictures\2023 Photos\September 20230903_13225.jpg moved to subfolder C:\Users\Rod\onedrive\rod\pictures\2023 Photos\September 20230903_13825.jpg moved to subfolder C:\Users\Rod\onedrive\rod\pictures\2023 Photos\September 20230903_13825.jpg moved to subfolder C:\Users\Rod\onedrive\rod\pictures\2023 Photos\September 20230903_13821.jpg moved to subfolder C:\Users\Rod\onedrive\rod\pictures\2023 Photos\September 20230903_130321.jpg moved to subfolder C:\Users\Rod\onedrive\rod\pictures\2023 Photos\September 20230903_13021.jpg moved to subfolder C:\Users\Rod\onedrive\rod\pictures\2023 Photos\September 20230903_13025.jpg moved to subfolder C:\Users\Rod\onedrive\rod\pictures\2023 Photos\September 20230903_13025.jpg moved to subfolder C:\Users\Rod\onedrive\rod\pictures\2023 Photos\September 20230903_13025.jpg moved to subfolder C:\Users\Rod\onedrive\rod\pictures\2023 Ph	22. 20230903_151737.jpg moved to subfolder C:\Users\Rod\onedrive\rod\pictures\2023 Photos\September			
 20230903_151629.jpg moved to subfolder C:\Users\Rod\onedrive\rod\pictures\2023 Photos\September 20230903_145841.jpg moved to subfolder C:\Users\Rod\onedrive\rod\pictures\2023 Photos\September 20230903_135910.jpg moved to subfolder C:\Users\Rod\onedrive\rod\pictures\2023 Photos\September 20230903_134910.jpg moved to subfolder C:\Users\Rod\onedrive\rod\pictures\2023 Photos\September 20230903_134910.jpg moved to subfolder C:\Users\Rod\onedrive\rod\pictures\2023 Photos\September 20230903_134903.jpg moved to subfolder C:\Users\Rod\onedrive\rod\pictures\2023 Photos\September 20230903_13238.jpg moved to subfolder C:\Users\Rod\onedrive\rod\pictures\2023 Photos\September 20230903_132325.jpg moved to subfolder C:\Users\Rod\onedrive\rod\pictures\2023 Photos\September 20230903_13232.jpg moved to subfolder C:\Users\Rod\onedrive\rod\pictures\2023 Photos\September 20230903_131825.jpg moved to subfolder C:\Users\Rod\onedrive\rod\pictures\2023 Photos\September 20230903_131825.jpg moved to subfolder C:\Users\Rod\onedrive\rod\pictures\2023 Photos\September 20230903_131825.jpg moved to subfolder C:\Users\Rod\onedrive\rod\pictures\2023 Photos\September 20230903_130321.jpg moved to subfolder C:\Users\Rod\onedrive\rod\pictures\2023 Photos\September 20230903_130251.jpg moved to subfolder C:\Users\Rod\onedrive\rod\pictures\2023 Photos\September 20230903_130252.jpg moved to subfolder C:\Users\Rod\onedrive\rod\pictures	23. 20230903_151708.jpg moved to subfolder C:\Users\Rod\onedrive\rod\pictures\2023 Photos\September			
 20230903_145841.jpg moved to subfolder C:\Users\Rod\onedrive\rod\pictures\2023 Photos\September 20230903_135030.jpg moved to subfolder C:\Users\Rod\onedrive\rod\pictures\2023 Photos\September 20230903_134910.jpg moved to subfolder C:\Users\Rod\onedrive\rod\pictures\2023 Photos\September 20230903_134903.jpg moved to subfolder C:\Users\Rod\onedrive\rod\pictures\2023 Photos\September 20230903_134903.jpg moved to subfolder C:\Users\Rod\onedrive\rod\pictures\2023 Photos\September 20230903_132338.jpg moved to subfolder C:\Users\Rod\onedrive\rod\pictures\2023 Photos\September 20230903_132325.jpg moved to subfolder C:\Users\Rod\onedrive\rod\pictures\2023 Photos\September 20230903_132325.jpg moved to subfolder C:\Users\Rod\onedrive\rod\pictures\2023 Photos\September 20230903_131825.jpg moved to subfolder C:\Users\Rod\onedrive\rod\pictures\2023 Photos\September 20230903_131825.jpg moved to subfolder C:\Users\Rod\onedrive\rod\pictures\2023 Photos\September 20230903_13321.jpg moved to subfolder C:\Users\Rod\onedrive\rod\pictures\2023 Photos\September 20230903_130321.jpg moved to subfolder C:\Users\Rod\onedrive\rod\pictures\2023 Photos\September 20230903_130321.jpg moved to subfolder C:\Users\Rod\onedrive\rod\pictures\2023 Photos\September 20230903_130251.jpg moved to subfolder C:\Users\Rod\onedrive\rod\pictures\2023 Photos\September 	24. 20230903_151645.jpg moved to subfolder C:\Users\Rod\onedrive\rod\pictures\2023 Photos\September			
 20230903_135030.jpg moved to subfolder C:\Users\Rod\onedrive\rod\pictures\2023 Photos\September 20230903_134903.jpg moved to subfolder C:\Users\Rod\onedrive\rod\pictures\2023 Photos\September 20230903_134903.jpg moved to subfolder C:\Users\Rod\onedrive\rod\pictures\2023 Photos\September 20230903_134903.jpg moved to subfolder C:\Users\Rod\onedrive\rod\pictures\2023 Photos\September 20230903_132325.jpg moved to subfolder C:\Users\Rod\onedrive\rod\pictures\2023 Photos\September 20230903_132325.jpg moved to subfolder C:\Users\Rod\onedrive\rod\pictures\2023 Photos\September 20230903_131825.jpg moved to subfolder C:\Users\Rod\onedrive\rod\pictures\2023 Photos\September 20230903_131825.jpg moved to subfolder C:\Users\Rod\onedrive\rod\pictures\2023 Photos\September 20230903_130321.jpg moved to subfolder C:\Users\Rod\onedrive\rod\pictures\2023 Photos\September 20230903_13025.jpg moved to subfolder C:\Users\Rod\onedrive\rod\pictures\2023 Photos\September 				
 20230903_134910.jpg moved to subfolder C:\Users\Rod\onedrive\rod\pictures\2023 Photos\September 20230903_134903.jpg moved to subfolder C:\Users\Rod\onedrive\rod\pictures\2023 Photos\September 20230903_13238.jpg moved to subfolder C:\Users\Rod\onedrive\rod\pictures\2023 Photos\September 20230903_13232.jpg moved to subfolder C:\Users\Rod\onedrive\rod\pictures\2023 Photos\September 20230903_131825.jpg moved to subfolder C:\Users\Rod\onedrive\rod\pictures\2023 Photos\September 20230903_131825.jpg moved to subfolder C:\Users\Rod\onedrive\rod\pictures\2023 Photos\September 20230903_130321.jpg moved to subfolder C:\Users\Rod\onedrive\rod\pictures\2023 Photos\September 20230903_130321.jpg moved to subfolder C:\Users\Rod\onedrive\rod\pictures\2023 Photos\September 20230903_130321.jpg moved to subfolder C:\Users\Rod\onedrive\rod\pictures\2023 Photos\September 20230903_130251.jpg moved to subfolder C:\Users\Rod\onedrive\rod\pictures\2023 Photos\September 20230903_130251.jpg moved to subfolder C:\Users\Rod\onedrive\rod\pictures\2023 Photos\September 20230903_130251.jpg moved to subfolder C:\Users\Rod\onedrive\rod\pictures\2023 Photos\September 20230903_130252.jpg moved to subfolder C:\Users\Rod\onedrive\rod\pictures\2023 Photos\September 20230903_130252.jpg moved to subfolder C:\Users\Rod\onedrive\rod\pictures\2023 Photos\September 				
 20230903_134903.jpg moved to subfolder C:\Users\Rod\onedrive\rod\pictures\2023 Photos\September 20230903_132328.jpg moved to subfolder C:\Users\Rod\onedrive\rod\pictures\2023 Photos\September 20230903_132325.jpg moved to subfolder C:\Users\Rod\onedrive\rod\pictures\2023 Photos\September 20230903_131825.jpg moved to subfolder C:\Users\Rod\onedrive\rod\pictures\2023 Photos\September 20230903_131825.jpg moved to subfolder C:\Users\Rod\onedrive\rod\pictures\2023 Photos\September 20230903_130321.jpg moved to subfolder C:\Users\Rod\onedrive\rod\pictures\2023 Photos\September 20230903_130321.jpg moved to subfolder C:\Users\Rod\onedrive\rod\pictures\2023 Photos\September 20230903_1304.jpg moved to subfolder C:\Users\Rod\onedrive\rod\pictures\2023 Photos\September 20230903_130252.jpg moved to subfolder C:\Users\Rod\onedrive\rod\pictures\2023 Photos\September 20230903_130252.jpg moved to subfolder C:\Users\Rod\onedrive\rod\pictures\2023 Photos\September 				
 20230903_132338.jpg moved to subfolder C:\Users\Rod\onedrive\rod\pictures\2023 Photos\September 20230903_132325.jpg moved to subfolder C:\Users\Rod\onedrive\rod\pictures\2023 Photos\September 20230903_131825.jpg moved to subfolder C:\Users\Rod\onedrive\rod\pictures\2023 Photos\September 20230903_131825.jpg moved to subfolder C:\Users\Rod\onedrive\rod\pictures\2023 Photos\September 20230903_130321.jpg moved to subfolder C:\Users\Rod\onedrive\rod\pictures\2023 Photos\September 20230903_130321.jpg moved to subfolder C:\Users\Rod\onedrive\rod\pictures\2023 Photos\September 20230903_1304.jpg moved to subfolder C:\Users\Rod\onedrive\rod\pictures\2023 Photos\September 20230903_13025.jpg moved to subfolder C:\Users\Rod\onedrive\rod\pictures\2023 Photos\September 20230903_13025.jpg moved to subfolder C:\Users\Rod\onedrive\rod\pictures\2023 Photos\September 				
 20230903_132325.jpg moved to subfolder C:\Users\Rod\onedrive\rod\pictures\2023 Photos\September 20230903_131825.jpg moved to subfolder C:\Users\Rod\onedrive\rod\pictures\2023 Photos\September 20230903_130321.jpg moved to subfolder C:\Users\Rod\onedrive\rod\pictures\2023 Photos\September 20230903_130252.jpg moved to subfolder C:\Users\Rod\onedrive\rod\pictures\2023 Photos\September 				
 20230903_131825.jpg moved to subfolder C:\Users\Rod\onedrive\rod\pictures\2023 Photos\September 20230903_130321.jpg moved to subfolder C:\Users\Rod\onedrive\rod\pictures\2023 Photos\September 20230903_130304.jpg moved to subfolder C:\Users\Rod\onedrive\rod\pictures\2023 Photos\September 20230903_130252.jpg moved to subfolder C:\Users\Rod\onedrive\rod\pictures\2023 Photos\September 20230903_130252.jpg moved to subfolder C:\Users\Rod\onedrive\rod\pictures\2023 Photos\September 				
 20230903_130321.jpg moved to subfolder C:\Users\Rod\onedrive\rod\pictures\2023 Photos\September 20230903_130304.jpg moved to subfolder C:\Users\Rod\onedrive\rod\pictures\2023 Photos\September 20230903_130252.jpg moved to subfolder C:\Users\Rod\onedrive\rod\pictures\2023 Photos\September 				
34. 20230903_130304.jpg moved to subfolder C:\Users\Rod\onedrive\rod\pictures\2023 Photos\September 35. 20230903_130252.jpg moved to subfolder C:\Users\Rod\onedrive\rod\pictures\2023 Photos\September				
35. 20230903 130252.jpg moved to subfolder C:\Users\Rod\onedrive\rod\pictures\2023 Photos\September				
				•
	 20230903 130252.jpg moved to subfolder C:\Users\Rod\onedrive\rod\pictures\2023 Photos\September 		100%	

Figure 8: A list of image files that were inside the chosen working folder that have now been moved to subfolders located inside the default image folder as requested from the various selections I made before running the program.

After looking through this list you can safely close the window.

If we now return to the source folder that the program has just processed (in our example this was Pictures\Camera Roll\Helen's Photos or Videos to Sort) we see that now the only files remaining in this folder are MP4 video files along with a txt file that is a copy of the information contained in Figure 8.

We can now navigate to one of the many subfolders that have been created by the program to see how it has organised our photos. If for example, we navigate to Pictures\2023 Photos\September, all the photos with a photo taken date of September 2023 are now inside this folder (Figure 10).



I Image File Home Share View Picture Too		s to Sort				- 🗆 X V 🕄
← → ∽ ↑ 🔒 → This PC → Pictures → Came	era Roll → Helen's Photos or V	ideos to Sort	~ Ö		Photos or Videos to S	Sort
Local Disk (C:) SWINDOWSBT SWIndowsWS SWINEAgent ESD	▲ 20230219_1418	 20230219_1507 	✓ 20230408_1604		© 20230529_1337	≤ 20230826_2015
HashiCorp Intel OneDriveTemp PerfLogs	07.mp4	03.mp4	39.mp4	07.mp4	12.mp4	49.mp4
Program Files Program Files (x86) ProgramData Users	© 20230826_2018 37.mp4	 20230826_2026 32.mp4 	 20230826_2027 42.mp4 	 20230903_1735 59.mp4 	 File Sort Report.txt 	
Default Grace Helen	I					
Public CyberLink DesktopPhotoEdít ImageVideoManagement						
Libraries Public Account Pictures Public Desktop Public Documents						
Public Documents Public Downloads Public Music						
 Public Pictures Public Videos Rebek Rod 						
Rod Maths Rod University						
System Reserved (E:)	~					

Figure 9: The contents of the "Camera Roll\Helen's Photos and Videos to sort folder" after the Image Management program has executed. Compare the contents of the folder to its original contents shown in Figure 2.

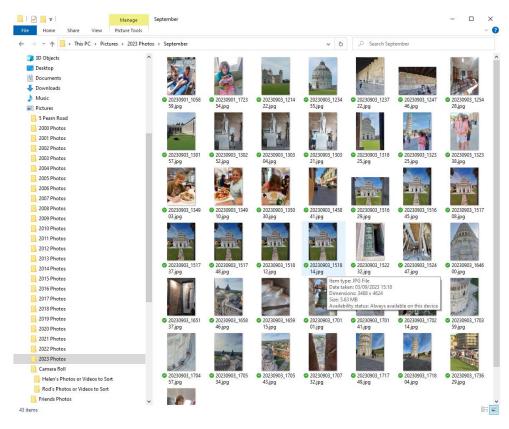


Figure 10: Photos that were originally unsorted in the Camera Roll Folder ("Helen's Photos or Videos to Sort") have now been moved into the appropriate monthly folders inside the 2023 Photos year folder.



Because normally you would run this program using the default Pictures folder, the program does not search subfolders because otherwise it would start searching all the year and month folders that contain already sorted photos and this would not be appropriate. Therefore, if you are wanting to search multiple subfolders you need to run the program multiple times specifying which one you want to search. So, in my example I shall run the program a second time, but this time selected the subfolder Pictures\Camera Roll\Rod's Photos and Videos to Sort to also move my photos into the appropriate year and month subfolders inside the picture folder.

4.2 Option 2, Moving Videos into subfolders based on the year and month they were taken. It is now time to move the few videos that are located inside the Camera Roll subfolders into appropriate year and months subfolders that are contained inside the Videos folder since it is quite helpful to keep videos and images in separate folders.

I now run the program again but at the options screen (Figure 4) we select option 2.

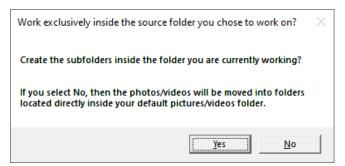
This time I am presented with the following question box:

Work inside Default Folder	\times
Do you want work inside the default system video folder?	
<u>Y</u> es <u>N</u> o	

Note because we are about to move videos it is asking whether I want to work outside of the default Video folder not the default Pictures folder. As before, because my videos are located inside the "Pictures\Camera Roll\Helen's Photos or Videos to Sort directory", so I need to push the "NO" button on the menu above.

Again, I am presented with a folder menu as shown in Figure 6A and so once again I select the folder of Figure 6B which now only contains Video files.

As before the following question box then appears:



As before I want these videos moved to my default videos folder so I shall again select the "No" button. As before, a job summary box is displayed (Figure 11) that allows the user to cancel the operation if they are not sure that they want the program to go ahead based on the various menu choices they have made.



Job Summary	\times
You have selected to do the following:	
Move Videos from "C:\Users\Rod\onedrive\rod\pictures\Camera Roll\Helen's Photos or Videos to Sort" to your Videos folder sorting them into Year and month subfolders based on when they were acquired. These subfolders shall be located inside your system Videos folder.	
Please confirm you want to continue by pushing the Yes button below.	
<u>Y</u> es <u>N</u> o	

Figure 11: A final job summary of what the program is about to do based on the previous menu choices. In my example, I first selected option 2 (move videos) from Helen's Camera Roll folder located in the Pictures directory back to the system Videos folder subdividing the videos into Year\Month subfolders.

Assuming the user confirms they wish the program to operate, a Windows 11 Explorer Window opens displaying the progress of the program as (in the current example) it moves the videos from the selected folder into the default Videos Folder (Figure 12).



Figure 12: In this example, I have requested that the program now moves videos from the folder single folder "Pictures\Camera Roll\Helen's Photos or Videos to Sort" to the default Videos folder with video files stored in the month and year subfolders that reflect the date that the video was recorded.

Now if we returning to the subfolder "Pictures\Camera Roll\Helen's Photos and Videos to Sort", there is only a single file visible which is the text file report recording all the file moves the program has performed (Figure 13). Note when you run the program multiple times the record of each run is simply added to this single file.



_		~ Ū	Search Helen's P	hotos or Videos to Sort	
Rod	^ Name ^	Status	Date modified	Туре	Size
This PC	File Sort Report.txt	0	09/09/2023 21:51	Text Document	2 K
🗊 3D Objects					
🔜 Desktop					
🗄 Documents					
🕹 Downloads					
👌 Music					
E Pictures					
🔗 Videos					
🏪 Local Disk (C:)					
\$WINDOWS.~BT					

Figure 13: Our example source folder after running the Image Video Management Program first using Option 1, to move all the captured photos into the appropriate photo year and month sub folders and then running it a second time using option 2 to move all the videos from the example source folder into appropriate year and month subfolders located inside the default Videos system Folder.

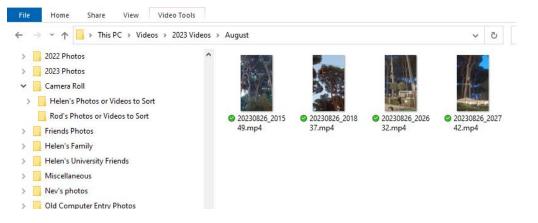


Figure 14: The ultimate destination of some of the videos that were located inside the Pictures\Camera Roll Helen's Photos and Videos to Sort sub folder. The few videos that were moved from the phone have now been moved to the default system Videos folder inside the year folder 2023 Videos which contains month folders that correspond to the month the video was filmed. Note, as in this example, it is still possible to create your own subfolders as I have done to exist alongside year and month subfolders that were created by this program.

4.3 Option 3 Gathering Images from other Folders and moving them to the System Pictures folder. As discussed previously, for many years now Microsoft have provided specific folders to save your images and videos which are separate from your documents folder. It is definitely best practice to keep your photos in these separate folders away from your other work as it makes it much easier to find photos you have taken on your mobile. Options 3 and 4 of this program allow you to select a folder (and if desired all the subfolders inside that folder) and move either images or videos to the system images or system videos folder respectively. Note these options do not place images into their year and month subfolders but of course once you have moved images to the default Pictures folder, you can then just run the program a second time using options 1 and 2 as we demonstrated above.

To demonstrate options 3 and 4, I have created a Windows 7 virtual machine with a documents folder that contains a mixture of images, documents, and videos. The system Images folder and Videos folder is completely empty (Figure 15).



Favorites Desktop	Documents library Includes 2 locations		Arra	nge by: Folder *
Downloads E Recent Places	2002 Photos File failder	2006 Photos File fielder	2010 Photos File folder	Α
Contraction Contraction Contraction Contraction	2006 Photos File folder	2029 Photos File folder	2022 Photos Frie folder	
 Pictures Videot 	Letters File folder	Rod's Books File folder	Rod's CVs File folder	
 Computer Local Disk (C) 	Red's Software File folder	Social Media File folder	20221126_192142 00:00:14 29.8 MB	
 Image: Division (Dc) Virtual Image: Division (\\VBoxSvr) Image: Division (\\VBoxSvr) 	20221126_194324_01 00:00:03 22:5:148	20221126_194324_99 00:00:10 22.8 M8	20221126_195300 00:00:38 72.1 M8	
) 😪 documents (\\V8od	20221126_195509 00:00:12 26:3 1/18	20221126_195724 00.00-21 41.9 M8	20221126_201320 00:01:05 131 M8	
🗣 Network	20221211_153017 00:00:15 11.0 MB	20221215_220319 00:00:19 40:0:148	202222221_121348 00:01:26 205.548	
	20221225_095136 00:00:39 00.0 140	20225225_123206 00:00:33 64.7 MB	20230239_141807 00:00:36 33.4 MB	
	20200219_150703 00.00-41 15.8 MB	20230408_160439 00:00.25 52.2 MB	20230529_133607 00:00:29 40:5 MB	
Organize • Share	e with • New folder			
Favorites Desktop Downloads Recent Places Dibraries Documents	Pictures library	2	This folder is empty.	В
Music Pictures				
Videos				
Computer Local Disk (C:) CD Drive (D:) Vir	rtual			
Organize • Share with	New folder			⊨• (1) €
Favorites	Videos library Includes: 2 locations		Anang	e by: Folder •
Downloads Strengt Places	Narrie Date	Type Size This folder is empty.	Length	С
Libraries Documents Music Pictures Videos				
Computer Eccal Disk (C) S CD Dive (D) Virtual				

Figure 15: A test computer which has no images or videos in its system Pictures (panel B) or Videos (panel C) folders but has a mixture of documents, photos and videos in its documents folder (Panel A).

We shall now run the ImageVideo Management program this time selecting option 3 (Figure 4) from the main startup screen.

Because you are requesting the program moves images from a folder that is not the default Pictures folder, the next window that appears is the file system to allow you to select the folder which you want to work on. In our example we are going to select the "Documents" folder.



Browse For Folder	×
Select Folder	
🖳 Computer	<u>^</u>
Floppy Disk Drive (A:)	
🛛 🚣 Local Disk (C:)	
🌗 PerfLogs	E
Program Files	
🔺 🍌 Users	
Public	
🖌 👜 rod	
🔓 Contacts	
📔 Desktop	
Documents	
2002 Photos	
Description 2006 Photos	
> 🌗 2010 Photos	
2016 Photos	+
Make New Folder OK	Cancel

Figure 16: Selecting the Documents folder which to search for images to move to pictures folder.

After pushing OK, the program then asks whether you want to scan all the subfolders located inside your selected folder.

Scan Subfolders	83
Do you want to move files in all the subfolders of your selected directory: C:\Users\rod\Documents?	
Yes No	

Figure 17: The program is now asking whether you want it to search all the subfolders of your chosen folder.

If you select Yes to this prompt, then the program will scan all the subfolders moving any images it finds in these folders to the default system images folder. If you select no, then it will only search the selected folder and will not look inside any subfolders (or subfolders located inside those subfolders) located in your chosen folder. For our purposes, we want to move every image located in the documents folder so we shall answer Yes to the scan subfolders prompt so that all the subfolders inside the Documents folder are searched.

After this the program will display the job summary which you should check carefully before pushing the yes button to start the operation (Figure 18).



Job Summary	x
You have selected to do the following:	
Move Images from C:\Users\rod\Documents and its sub-folders back into the system folder that holds your Photos. Note the Photos shall not be placed into year and month subfolders but will all be located in the Pictures folder using this option.	
Please confirm you want to continue by pushing the Yes button below.	
Yes No	

Figure 18: Job summary screen indicating what the program is about to do given the user choices made. In our example it will search the documents folder and all its subfolders for images and move them into the default pictures directory.

Once the program begins working, it will open the explorer window so you can track the files that are being moved as shown in Figure 19.

Upon completion it will produce its usual report (Figure 20).

Moving Images from your chosen folder and its subfolders to the System Image folder

 Moving IMG_4646.JPG from C:\Users\rod\Documents\2020 Photos\September\ to C:\Users\rod\Pictures\IMG_4646.JPG Moving IMG_4643.JPG from C:\Users\rod\Documents\2020 Photos\September\ to C:\Users\rod\Pictures\IMG_4643.JPG Moving IMG_4641.JPG from C:\Users\rod\Documents\2020 Photos\September\ to C:\Users\rod\Pictures\IMG_4641.JPG Moving IMG_4640.JPG from C:\Users\rod\Documents\2020 Photos\September\ to C:\Users\rod\Pictures\IMG_4640.JPG Moving IMG_4639.JPG from C:\Users\rod\Documents\2020 Photos\September\ to C:\Users\rod\Pictures\IMG_4639.JPG Moving IMG_4638.JPG from C:\Users\rod\Documents\2020 Photos\September\ to C:\Users\rod\Pictures\IMG_4638.JPG Moving IMG_4624.JPG from C:\Users\rod\Documents\2020 Photos\September\ to C:\Users\rod\Pictures\IMG_4624.JPG Moving IMG 4615.JPG from C:\Users\rod\Documents\2020 Photos\September\ to C:\Users\rod\Pictures\IMG 4615.JPG Moving IMG_4613.JPG from C:\Users\rod\Documents\2020 Photos\September\ to C:\Users\rod\Pictures\IMG_4613.JPG Moving IMG 4611.JPG from C:\Users\rod\Documents\2020 Photos\September\ to C:\Users\rod\Pictures\IMG 4611.JPG Moving IMG_4610.JPG from C:\Users\rod\Documents\2020 Photos\September\ to C:\Users\rod\Pictures\IMG_4610.JPG Moving IMG_4609.JPG from C:\Users\rod\Documents\2020 Photos\September\ to C:\Users\rod\Pictures\IMG_4609.JPG Moving IMG_4608.JPG from C:\Users\rod\Documents\2020 Photos\September\ to C:\Users\rod\Pictures\IMG_4608.JPG Moving IMG_4607.JPG from C:\Users\rod\Documents\2020 Photos\September\ to C:\Users\rod\Pictures\IMG_4607.JPG Moving IMG_4606.JPG from C:\Users\rod\Documents\2020 Photos\September\ to C:\Users\rod\Pictures\IMG_4606.JPG Moving IMG_4451.JPG from C:\Users\rod\Documents\2020 Photos\September\ to C:\Users\rod\Pictures\IMG_4451.JPG Moving IMG_4444.JPG from C:\Users\rod\Documents\2020 Photos\September\ to C:\Users\rod\Pictures\IMG_4444.JPG Moving IMG_4443.JPG from C:\Users\rod\Documents\2020 Photos\September\ to C:\Users\rod\Pictures\IMG_4443.JPG Moving IMG_4442.JPG from C:\Users\rod\Documents\2020 Photos\September\ to C:\Users\rod\Pictures\IMG_4442.JPG Moving IMG 4441.JPG from C:\Users\rod\Documents\2020 Photos\September\ to C:\Users\rod\Pictures\IMG 4441.JPG Moving IMG_4440.JPG from C:\Users\rod\Documents\2020 Photos\September\ to C:\Users\rod\Pictures\IMG_4440.JPG Moving IMG 4436.JPG from C:\Users\rod\Documents\2020 Photos\September\ to C:\Users\rod\Pictures\IMG 4436.JPG Moving IMG_4435.JPG from C:\Users\rod\Documents\2020 Photos\September\ to C:\Users\rod\Pictures\IMG_4435.JPG Moving IMG_4434.JPG from C:\Users\rod\Documents\2020 Photos\September\ to C:\Users\rod\Pictures\IMG_4434.JPG Moving IMG_4433.JPG from C:\Users\rod\Documents\2020 Photos\September\ to C:\Users\rod\Pictures\IMG_4433.JPG Moving IMG_4422.JPG from C:\Users\rod\Documents\2020 Photos\September\ to C:\Users\rod\Pictures\IMG_4422.JPG Moving IMG_4421.JPG from C:\Users\rod\Documents\2020 Photos\September\ to C:\Users\rod\Pictures\IMG_4421.JPG Moving IMG_4420.JPG from C:\Users\rod\Documents\2020 Photos\September\ to C:\Users\rod\Pictures\IMG_4420.JPG Moving IMG_4418.JPG from C:\Users\rod\Documents\2020 Photos\September\ to C:\Users\rod\Pictures\IMG_4418.JPG Moving IMG_4417.JPG from C:\Users\rod\Documents\2020 Photos\September\ to C:\Users\rod\Pictures\IMG_4417.JPG Moving IMG_4416.JPG from C:\Users\rod\Documents\2020 Photos\September\ to C:\Users\rod\Pictures\IMG_4416.JPG Moving IMG_4415_IPG from C/Users/rod/Documents/2020 Photos/Sentember/ to C/Users/rod/Pictures/IMG_4415_IPG

Figure 19: Example output from the program as it moves images located in sub-folders inside the documents folder back to the default pictures folder.



🗍 File Sort Report - Notepad	
<u>File</u> <u>E</u> dit F <u>o</u> rmat <u>V</u> iew <u>H</u> elp	
PICT0105.JPG moved from C:\Users\rod\Documents\2002 Photos\Skiing 2002\ to C:\Users\rod\Pictures\PICT0105.JPG	
PICT0106.JPG moved from C:\Users\rod\Documents\2002 Photos\Skiing 2002\ to C:\Users\rod\Pictures\PICT0106.JPG	
PICT0107.JPG moved from C:\Users\rod\Documents\2002 Photos\Skiing 2002\ to C:\Users\rod\Pictures\PICT0107.JPG	
PICT0108.JPG moved from C:\Users\rod\Documents\2002 Photos\Skiing 2002\ to C:\Users\rod\Pictures\PICT0108.JPG	
PICT0109.JPG moved from C:\Users\rod\Documents\2002 Photos\Skiing 2002\ to C:\Users\rod\Pictures\PICT0109.JPG	
PICT0110.JPG moved from C:\Users\rod\Documents\2002 Photos\Skiing 2002\ to C:\Users\rod\Pictures\PICT0110.JPG	
PICT0111.JPG moved from C:\Users\rod\Documents\2002 Photos\Skiing 2002\ to C:\Users\rod\Pictures\PICT0111.JPG	
PICT0112.JPG moved from C:\Users\rod\Documents\2002 Photos\Skiing 2002\ to C:\Users\rod\Pictures\PICT0112.JPG	
PICT0113.JPG moved from C:\Users\rod\Documents\2002 Photos\Skiing 2002\ to C:\Users\rod\Pictures\PICT0113.JPG	
PICT0114.JPG moved from C:\Users\rod\Documents\2002 Photos\Skiing 2002\ to C:\Users\rod\Pictures\PICT0114.JPG	
PICT0115.JPG moved from C:\Users\rod\Documents\2002 Photos\Skiing 2002\ to C:\Users\rod\Pictures\PICT0115.JPG	
PICT0116.JPG moved from C:\Users\rod\Documents\2002 Photos\Skiing 2002\ to C:\Users\rod\Pictures\PICT0116.JPG	
PICT0117.JPG moved from C:\Users\rod\Documents\2002 Photos\Skiing 2002\ to C:\Users\rod\Pictures\PICT0117.JPG	
PICT0118.JPG moved from C:\Users\rod\Documents\2002 Photos\Skiing 2002\ to C:\Users\rod\Pictures\PICT0118.JPG	
PICT0119.JPG moved from C:\Users\rod\Documents\2002 Photos\Skiing 2002\ to C:\Users\rod\Pictures\PICT0119.JPG	
PICT0121.JPG moved from C:\Users\rod\Documents\2002 Photos\Skiing 2002\ to C:\Users\rod\Pictures\PICT0121.JPG	
PICT0122.JPG moved from C:\Users\rod\Documents\2002 Photos\Skiing 2002\ to C:\Users\rod\Pictures\PICT0122.JPG	
PICT0123.JPG moved from C:\Users\rod\Documents\2002 Photos\Skiing 2002\ to C:\Users\rod\Pictures\PICT0123.JPG	
PICT0124.JPG moved from C:\Users\rod\Documents\2002 Photos\Skiing 2002\ to C:\Users\rod\Pictures\PICT0124.JPG	
PICT0125.JPG moved from C:/Users/rod/Documents/2002 Photos/Skiing 2002/ to C:/Users/rod/Pictures/PICT0125.JPG	
PICT0126.JPG moved from C:\Users\rod\Documents\2002 Photos\Skiing 2002\ to C:\Users\rod\Pictures\PICT0126.JPG	
PICT0127.JPG moved from C:\Users\rod\Documents\2002 Photos\Skiing 2002\ to C:\Users\rod\Pictures\PICT0127.JPG	
PICT0128.JPG moved from C:\Users\rod\Documents\2002 Photos\Skiing 2002\ to C:\Users\rod\Pictures\PICT0128.JPG	
PICT0129.JPG moved from C:\Users\rod\Documents\2002 Photos\Skiing 2002\ to C:\Users\rod\Pictures\PICT0129.JPG	
PICT0131.JPG moved from C:\Users\rod\Documents\2002 Photos\Skiing 2002\ to C:\Users\rod\Pictures\PICT0131.JPG	
PICT0133.JPG moved from C:\Users\rod\Documents\2002 Photos\Skiing 2002\ to C:\Users\rod\Pictures\PICT0133.JPG	
PICT0134.JPG moved from C:\Users\rod\Documents\2002 Photos\Skiing 2002\ to C:\Users\rod\Pictures\PICT0134.JPG	
CNV00001.JPG moved from C:\Users\rod\Documents\2006 Photos\ to C:\Users\rod\Pictures\CNV00001.JPG	
CNV00002.JPG moved from C:\Users\rod\Documents\2006 Photos\ to C:\Users\rod\Pictures\CNV00002.JPG	
CNV00003.JPG moved from C:\Users\rod\Documents\2006 Photos\ to C:\Users\rod\Pictures\CNV00003.JPG	
CNV00004.JPG moved from C:\Users\rod\Documents\2006 Photos\ to C:\Users\rod\Pictures\CNV00004.JPG	
CNV00005.JPG moved from C:\Users\rod\Documents\2006 Photos\ to C:\Users\rod\Pictures\CNV00005.JPG	
CNV00006.JPG moved from C:\Users\rod\Documents\2006 Photos\ to C:\Users\rod\Pictures\CNV00006.JPG	
CNV00007.JPG moved from C:\Users\rod\Documents\2006 Photos\ to C:\Users\rod\Pictures\CNV00007.JPG	
CNV00008.JPG moved from C:\Users\rod\Documents\2006 Photos\ to C:\Users\rod\Pictures\CNV00008.JPG	
CNV00009.JPG moved from C:\Users\rod\Documents\2006 Photos\ to C:\Users\rod\Pictures\CNV00009.JPG	
CNV00010.JPG moved from C:\Users\rod\Documents\2006 Photos\ to C:\Users\rod\Pictures\CNV00010.JPG	
CNV00011.JPG moved from C:\Users\rod\Documents\2006 Photos\ to C:\Users\rod\Pictures\CNV00011.JPG CNV00012.JPG moved from C:\Users\rod\Documents\2006 Photos\ to C:\Users\rod\Pictures\CNV00012.JPG	
CNV00012.JPG moved from C: Users/rod/Documents/2006 Photos/ to C: Users/rod/Pictures/CNV0013.JPG	
CNV00014.JPG moved from C:\Users\rod\Documents\2006 Photos\ to C:\Users\rod\Pictures\CNV00014.JPG CNV00015.JPG moved from C:\Users\rod\Documents\2006 Photos\ to C:\Users\rod\Pictures\CNV0015.JPG	
CNV00015.JPG moved from C: Users/rod/Documents/2006 Photos/ to C: Users/rod/Pictures/CNV0016.JPG	
CNV00016.JPG moved from C: Users/rod/Documents/2006 Photos/ to C: Users/rod/Pictures/CNV0017.JPG	
CNV0001/.jPG moved from C:\bsers\rod\bocuments\2006 Photos\ to C:\bsers\rod\Pictures\CNV0017.jPG	
CNV00016.JPG moved from C: \UserS\rod\Documents\2006 Photos\ to C:\UserS\rod\Pittures\CNV0019.JPG	
CNV00019.JPG moved from C. (Users/rod/Documents/2006 Photos/ to C.:(Users/rod/Pictures/CNV00020.JPG	
CNV00020.JPG moved from C: Users/rod/Documents/2006 Photos/ to C: Users/rod/Pictures/CNV0020.JPG	
CNV00021.JPG moved from C:Users/rod/Documents/2006 Photos/ to C:Users/rod/Pictures/CNV00021.JPG	
CNV0022.JPG moved from C:\UserS\rod\Documents\2006 Photos\ to C:\UserS\rod\PittureS\cNV0022.JPG	
CNV0025.JPG moved from C:\Users\rod\Documents\2006 Photos\ to C:\Users\rod\Pictures\CNV0025.JPG	

Figure 20: A small section of the text file recording all the image files it has moved from your chosen folder (and if selected subfolders) back to the default pictures or videos folder.

4.4 Option 4 Gathering Videos from other Folders and moving them to the System Videos folder. We shall now complete the process by moving any videos located in the Documents folder and its subfolders into the video folder. After selecting option 4 we are presented with the same windows and choices as shown in Figure 16 and Figure 17. After indicating that we do want to search all the sub-folders inside the documents folder we are presented with the job summary screen which looks like this when moving videos.

Job Summary	23
You have selected to do the following: Move Videos from C:\Users\rod\Documents and its sub-folders back into the system folder that holds your Videos. Note the Videos shall not be placed into year and month subfolders but will all be located in the Videos folder using this option.	
Please confirm you want to continue by pushing the Yes button below.	
Yes No	

Figure 21: The Job summary screen for our example where we are about to move video files from the documents folder back to the default system videos folder.



In my tutorial example, I only had relatively few videos in the documents folder so the program completes quickly (Figure 22).

Program Completed Successfully.

You can now close this window if you like.

1. Moving 20230529_133712.mp4 from C:\Users\rod\Documents\ to C:\Users\rod\Videos\20230529_133712.mp4 Moving 20230529_133607.mp4 from C:\Users\rod\Documents\ to C:\Users\rod\Videos\20230529_133607.mp4 3. Moving 20230408_160439.mp4 from C:\Users\rod\Documents\ to C:\Users\rod\Videos\20230408_160439.mp4 Moving 20230219_150703.mp4 from C:\Users\rod\Documents\ to C:\Users\rod\Videos\20230219_150703.mp4 5. Moving 20230219 141807.mp4 from C:\Users\rod\Documents\ to C:\Users\rod\Videos\20230219 141807.mp4 Moving 20221225_123206.mp4 from C:\Users\rod\Documents\ to C:\Users\rod\Videos\20221225_123206.mp4 Moving 20221225_095136.mp4 from C:\Users\rod\Documents\ to C:\Users\rod\Videos\20221225_095136.mp4 Moving 20221221_121348.mp4 from C:\Users\rod\Documents\ to C:\Users\rod\Videos\20221221_121348.mp4 Moving 20221215 220319.mp4 from C:\Users\rod\Documents\ to C:\Users\rod\Videos\20221215 220319.mp4 10. Moving 20221211 153617.mp4 from C:\Users\rod\Documents\ to C:\Users\rod\Videos\20221211 153617.mp4 11. Moving 20221126_201320.mp4 from C:\Users\rod\Documents\ to C:\Users\rod\Videos\20221126_201320.mp4 12. Moving 20221126_195724.mp4 from C:\Users\rod\Documents\ to C:\Users\rod\Videos\20221126_195724.mp4 13. Moving 20221126_195509.mp4 from C:\Users\rod\Documents\ to C:\Users\rod\Videos\20221126_195509.mp4 14. Moving 20221126_195300.mp4 from C:\Users\rod\Documents\ to C:\Users\rod\Videos\20221126_195300.mp4 15. Moving 20221126 194324 99.mp4 from C:\Users\rod\Documents\ to C:\Users\rod\Videos\20221126 194324 99.mp4 16. Moving 20221126 194324 01.mp4 from C:\Users\rod\Documents\ to C:\Users\rod\Videos\20221126 194324 01.mp4 Moving 20221126_192142.mp4 from C:\Users\rod\Documents\ to C:\Users\rod\Videos\20221126_192142.mp4

Figure 22: Videos that have been moved in my example from my documents folder to the default videos folder.

4.5 The Results of running options 3 and 4 of the Image Video Management Program

If one now compares the contents of the Pictures, Videos and Documents folders after running options 3 and 4 of the Image Video Management Program, it is clear that the program has moved all images from the document folder into the pictures folder and all the videos into the videos folder while leaving all the other document-related content where it is (compare Figure 15 with Figure 23).



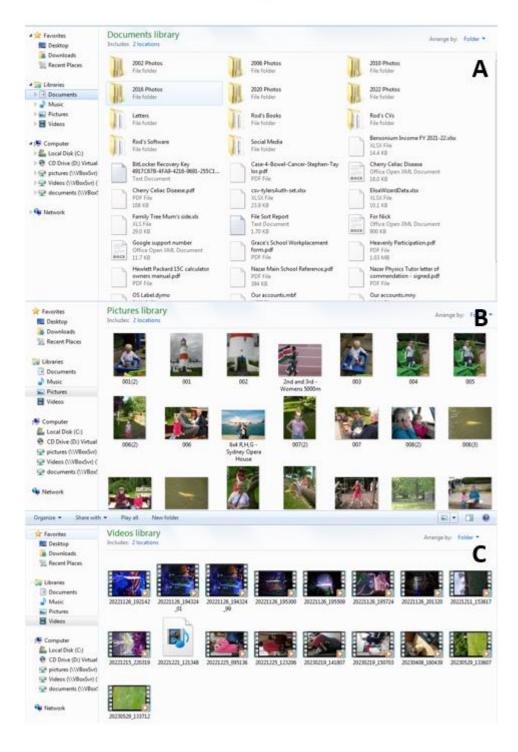


Figure 23: The result of moving all images and videos from the documents folder (panel A) to the system pictures (panel B) and videos folder respectively (panel C). Note that the program does not delete any subfolders in the documents folder even if they become empty once all the images are moved. This is why the documents folder still contains folders like "2020 photos". Inside this folder are empty month folders as all images have been moved. Note I also provide a <u>Cloud Cleaning</u> <u>program</u> which has an option to remove empty folders if you would also like to automate empty folder removal.



4.6 Finishing Image sorting by running the program using Option 1 on the Pictures folder In this final example, I ran the program one last time, selecting option 1 and then selecting yes button at the window:

Work inside Default Folder	
Do you want work inside the default system picture folder?	
Yes No]

In this example, the Job summary window then immediately appears as shown in Figure 24 and the resultant Pictures folder shown in Figure 25 with a section of the File Report Text file shown in Figure 26

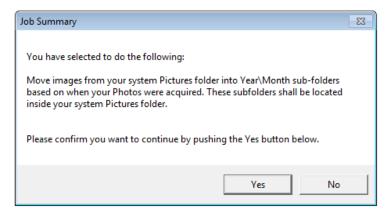


Figure 24: The job summary window when accepting all the program defaults. Using option 1 we are simply asking the program to scan the Pictures folder and put the photos into year and month subfolders located still inside the system pictures folder.

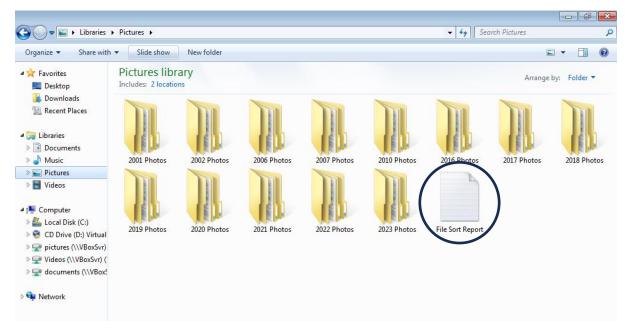


Figure 25: After the image files have moved from the Documents folder into the Pictures folder the program was run one final time to sort the photos into years and month sub-folders based on when the photos were taken.



🗍 File Sort Report - Notepad	- • •
File Edit Format View Help	
052.JPG moved to subfolder C:\Users\rod\Pictures\2017 Photos\April	*
053.JPG moved to subfolder C:\Users\rod\Pictures\2017 Photos\April	
054.JPG moved to subfolder C:\Users\rod\Pictures\2017 Photos\April	
055.JPG moved to subfolder C:\Users\rod\Pictures\2017 Photos\April 056.JPG moved to subfolder C:\Users\rod\Pictures\2017 Photos\April	
057.JPG moved to subfolder C:\Users\rod\Pictures\2017 Photos\April	
058.JPG moved to subfolder C:\Users\rod\Pictures\2017 Photos\April	
059.JPG moved to subfolder C:\Users\rod\Pictures\2017 Photos\April	
060.JPG moved to subfolder C:\Users\rod\Pictures\2017 Photos\April	
061.JPG moved to subfolder C:\Users\rod\Pictures\2017 Photos\April	
062.JPG moved to subfolder C:\Users\rod\Pictures\2017 Photos\April	
064.JPG moved to subfolder C:\Users\rod\Pictures\2017 Photos\April	
065.JPG moved to subfolder C:\Users\rod\Pictures\2017 Photos\April	
066.JPG moved to subfolder C:\Users\rod\Pictures\2017 Photos\April	
067.JPG moved to subfolder C:\Users\rod\Pictures\2017 Photos\April 068.JPG moved to subfolder C:\Users\rod\Pictures\2017 Photos\April	
069.JPG moved to subfolder C:\Users\rod\Pictures\2017 Photos\April	
072.JPG moved to subfolder C:\Users\rod\Pictures\2017 Photos\April	
073.JPG moved to subfolder C:\Users\rod\Pictures\2017 Photos\April	
074.JPG moved to subfolder C:\Users\rod\Pictures\2017 Photos\April	
075.JPG moved to subfolder C:\Users\rod\Pictures\2017 Photos\April	
078.JPG moved to subfolder C:\Users\rod\Pictures\2017 Photos\April	
082.JPG moved to subfolder C:\Users\rod\Pictures\2017 Photos\April	
083.JPG moved to subfolder C:\Users\rod\Pictures\2017 Photos\April	
084.JPG moved to subfolder C:\Users\rod\Pictures\2017 Photos\April 086.JPG moved to subfolder C:\Users\rod\Pictures\2017 Photos\April	
087.JPG moved to subfolder C:\Users\rod\Pictures\2017 Photos\April	
088.JPG moved to subfolder C:\Users\rod\Pictures\2017 Photos\April	
089.JPG moved to subfolder C:\Users\rod\Pictures\2017 Photos\April	
090.JPG moved to subfolder C:\Users\rod\Pictures\2017 Photos\April	
091.JPG moved to subfolder C:\Users\rod\Pictures\2017 Photos\April	
092.JPG moved to subfolder C:\Users\rod\Pictures\2017 Photos\April	
093.JPG moved to subfolder C:\Users\rod\Pictures\2017 Photos\April	
094.JPG moved to subfolder C:\Users\rod\Pictures\2017 Photos\April	-
< III	► ai

Figure 26: A section of the File Sort Report (file circled in Figure 25) recording all the files that have been moved from the root system folder Pictures into appropriate year and month subfolders.

5 Conclusion

This program, along with some basic understanding of managing Cloud storage can be used to keep all your photos from multiple mobile phones organised or to achieve the difficult process of searching for other image files that are not stored where you want them to be. The Appendix below ties up some loose ends including answering technical questions on what files the program considered image or video files.

If you find this program useful, please consider reviewing it on my website. Thanks!



6 Appendix

6.1 Image and Video File Extensions

File names with the extensions: JPG, JPEG, TIF, TIFF, BMP, PNG, HEIC are all considered image files and will be moved when the program is acting on images accordingly. File names with the extensions: MP4, MOV, AVI, WMV are all considered video files and will be moved when the program is acting on videos accordingly.

6.2 Determining file acquisition date

Modern mobiles and cameras record the date the image was captured and this information is usually independent of the file creation date. However, especially on older image files, this date may not be present, so the program does the following. It first determines if the file contains a date taken field which contains a date. If so, it will use this date. If not, it then looks at the standard date modified and the date created fields of the file. Whichever one is first is the date the program uses as the image/video acquisition date.

6.3 Dealing with files that share the same name

When moving files out of multiple folders into a single folder, it is possible for two files to share the same name. The program therefore checks for this possibility and if there is a file name conflict it simply resolves it by adding a number in brackets to the file name. So for example, if there is a photo called John.jpg in folder "Jane's photos" and a photo called John.jpg in "Bill's photos" and the program is moving the contents of both folders back to the system Pictures folder (option 3) then the photo from Jane's photos will still be called John.jpg while the photo with the same name in Bill's photos will be renamed to John (2).jpg¹. This process is repeated as many times as necessary. So 5 photos sharing the name Cat.jpg would be renamed to Cat.jpg, Cat (2).jpg, Cat (3).jpg, and Cat (4).jpg and Cat (5).jpg. There is an example of duplicate name handling in Figure 23B where two files shared the name "001" so one has been renamed to "001 (2)"

6.4 Reversing the default moving of files from the Image\Video Folder into year\month subfolders It is possible to undo the function where you have taken a set of files located in the Pictures or Videos folder and then sorted them into Year and month subfolders based on their acquisition date. This can be achieved as follows:

For images that have been sorted into their subfolders you would run the program this time selecting option 3. However, when the select folder menu appears you now select the Pictures folder itself as shown in Figure 27.

¹ Assuming that Jane's folder is scanned before Bill's. If Bill's folder is scanned first, then Bill's photo will remain as John.jpg while Jane's will become John (2).jpg.



Browse For Folder	×
Select Folder	
a 🛃 rod	~
🔓 Contacts	
📔 Desktop	
Documents	
Downloads	
Favorites	
👔 Links	=
🚺 My Music	
▲ Pictures	
Delta 2001 Photos	
2002 Photos	
> 퉲 2006 Photos	
2007 Photos	
> 🌗 2010 Photos	
Delta 2016 Photos	-
Make New Folder OK Can	cel

Figure 27: Reversing the program's action of taking photos located in the Pictures folder and moving them into Year and months subfolders by using option 3 and selecting the Pictures system folder as the folder on which you wish to operate.

We then select **Yes** to the Scan subfolders question below:

Scan Subfolders		83
Do you want to move files in all the subfold C:\Users\rod\Pictures?	lers of your selected	l directory:
	Yes	No

This will bring up the following job summary screen which indicates that the program is about to scan all the year and month subfolders inside the Pictures folder and move all the image files back to the root Pictures folder which is essentially the reverse process of scanning the pictures folder and moving all the images into year and month subfolders.



Job Summary	83
You have selected to do the following:	
Move Images from C:\Users\rod\Pictures and its sub-folders back into the system folder that holds your Photos. Note the Photos shall not be placed into year and month subfolders but will all be located in the Pictures folder using this option.	
Please confirm you want to continue by pushing the Yes button below.	
<u>Y</u> es <u>N</u> o	

After running this program on the Pictures folder of Figure 25, the Pictures folder now contains all the image files back in the root directory (exactly like Figure 23B) but with the addition of all the year subfolders (containing their month subfolders) which are now completely empty.

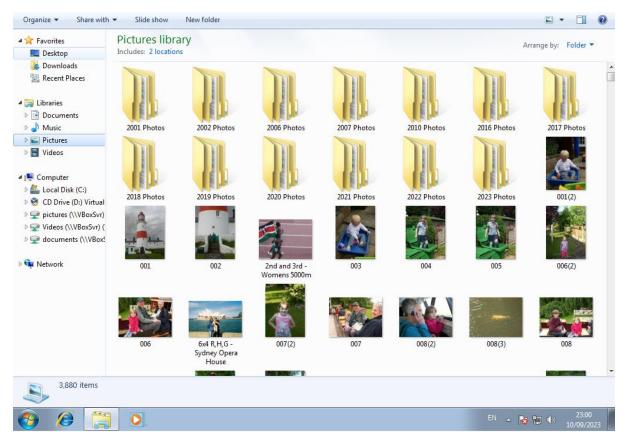


Figure 28: Sorting the images shown in Figure 23B into yearly subfolders using option 1 of this program can be effectively reversed by selecting option 3 of this program and asking the program to scan all the subfolders of the Pictures folder.

6.5 Changing your System Pictures and Videos Folders from the Windows Default

When you add an account to Windows the default paths for the system Pictures and Videos folders for that user are c:\Users\UserName\Pictures and c:\users\UserName\Videos respectively. Obviously if you are using a Cloud storage solution you might have a very different path to your pictures folder so it is helpful to be able to change these defaults in the operating system. This is actually very easy



to do! If you go to a system folder and right click on it you can then select properties at the bottom of the context menu as shown in Figure 29.

Expand				
Open in new window	Name ^	Status	Date modified	Туре
Pin to Quick access	S Pearn Road	0	01/07/2023 16:39	File folde
Pub 🔥 Git GUI Here	2000 Photos	0	14/08/2023 15:02	File fold
oub 🔥 Git Bash Here	2001 Photos	0	01/07/2023 17:55	File fold
3:\	2002 Photos	0	10/09/2023 20:11	File fold
na Copy Link	2003 Photos	0	10/09/2023 20:11	File fold
	2004 Photos	0	01/07/2023 16:39	File fold
Im View online	2005 Photos	0	10/09/2023 20:11	File fold
view online	2006 Photos	0	10/09/2023 20:11	File fold
manage oneonve back up	2007 Photos	0	10/09/2023 20:11	File fold
neD 🗸 Always keep on this device	2008 Photos	0	10/09/2023 20:11	File fold
Baci Free up space	2009 Photos	•	01/07/2023 16:39	File fold
Mac 🚼 Scan with Microsoft Defender	2010 Photos	•	10/09/2023 20:11	File fold
Pub Give access to	> 2011 Photos	٢	01/07/2023 16:39	File fold
Rod Restore previous versions	2012 Photos	•	01/07/2023 16:39	File fold
Include in library	> 2013 Photos	•	01/07/2023 16:39	File fold
is F Pin to Start	2014 Photos	٢	01/07/2023 16:39	File fold
D C	2015 Photos	٢	01/07/2023 16:39	File fold
Desl Send to	> 2016 Photos	٢	01/07/2023 16:39	File fold
Оос Сору	2017 Photos	٢	01/07/2023 16:39	File folde
	2018 Photos	٢	01/07/2023 16:39	File folde
	2019 Photos	0	01/07/2023 16:38	File folde
Mus Properties	2020 Photos	٢	01/07/2023 16:37	File fold
Pictures	2021 Photos	0	02/07/2023 09:47	File folde

Figure 29: Changing the default location of your System folders using the folder properties settings that are accessed by right clicking when a system folder is selected as shown in the figure.

From there in the Picture properties menu select the Location tab as shown in Figure 30 below:

Not the Pictures Propert	ies		×				
General	Sharing	Security					
Location	Previous Versions	Customise					
Files in the Pictures folder are stored in the target location below. You can change the location where files in this folder are stored to another place on this hard drive, another drive or another computer on your network.							
C:\Users\Rod\onedrive\rod\pictures							
<u>R</u> estore De	fault <u>M</u> ove	<u>F</u> ind Target					
	OK Can	ncel <u>A</u> pply					

Figure 30: The location tab contains the path that is set for your given system folder. In my case I have my images located inside the subfolders Rod\Pictures inside my Onedrive so the location from my desktop is c:\users\rod\onedrive\rod\pictures.

6.6 Uninstalling this program

Due to the simplicity of this program, there is no uninstall script file provided. If you no longer want the program simply delete the folder c:\users\public\ImageVideoManagement and the SortPhotosVideos shortcut on your desktop and that is it.